

MINUTES

Quarterly Meeting of the Board of Trustees of the State Universities Retirement System Friday, March 10, 2023, 10:06 a.m. State Universities Retirement System Via remote access due to ongoing COVID-19 concerns

The meeting on March 10, 2023, was conducted via video conference pursuant to the Governor's COVID-19 Executive Order dated March 3, 2023, and subsection (e) of Section 7 of the Illinois Open Meetings Act. Chair John Atkinson of the SURS Board of Trustees determined that a full, in-person meeting was neither practical nor prudent due to the ongoing COVID-19 disaster concerns.

The following trustees were present: Mr. John Atkinson, Dr. Andriy Bodnaruk, Mr. Richard Figueroa, Ms. Jamie-Clare Flaherty, Dr. Fred Giertz, Mr. Scott Hendrie, Mr. John Lyons, Dr. Steven Rock, Mr. Collin Van Meter, Mr. Antonio Vasquez, and Mr. Mitch Vogel.

Others present: Ms. Suzanne Mayer, Executive Director; Mr. Douglas Wesley, Chief Investment Officer (CIO); Ms. Tara Myers, Chief Financial Officer; Ms. Bianca Green, General Counsel; Ms. Heather Kimmons, Associate Legal Counsel; Ms. Kristen Houch, Director of Legislative and Stakeholder Relations; Ms. Alicia Route, Legislative Analyst; Ms. Nichole Hemming, Chief Human Resources Officer; Mr. Albert Lee, Associate General Counsel; Ms. Jackie Hohn, Chief Internal Auditor; Mr. Jefferey Saiger, Chief Technology Officer; Ms. Kelly Carson and Ms. Chelsea McCarty, Executive Assistants; and Mr. Michael Calabrese of Foley.

Board of trustees roll call attendance was taken. Trustee Atkinson, present; Trustee Bodnaruk, present; Trustee Figueroa, present; Trustee Flaherty, present; Trustee Giertz, present; Trustee Hendrie, present; Trustee Lyons, present; Trustee Rock, present; Trustee Van Meter, present; Trustee Vasquez, present; and Trustee Vogel, present.

APPROVAL OF MINUTES

Trustee Atkinson presented the minutes from the board of trustees meeting of February 2, 2023.

Trustee Figueroa made the following motion:

• That the minutes from the February 2, 2023 SURS Board of Trustees meeting be approved as presented.

Trustee Rock seconded the motion which passed via the following roll call vote:

Trustee Atkinson - aye

Trustee Bodnaruk aye Trustee Figueroa aye Trustee Flaherty abstain Trustee Giertz aye Trustee Hendrie aye Trustee Lyons aye Trustee Rock aye Trustee Van Meter aye Trustee Vasquez - aye Trustee Vogel aye

Trustee Atkinson presented the minutes from the board of trustees meeting of February 3, 2023 Educational Forum.

Trustee Hendrie made the following motion:

• That the minutes from the February 3, 2023 SURS Board of Trustees Education Forum be approved as presented.

Trustee Rock seconded the motion which passed via the following roll call vote:

Trustee Atkinson aye Trustee Bodnaruk aye Trustee Figueroa - aye Trustee Flaherty - abstain Trustee Giertz - aye Trustee Hendrie aye Trustee Lyons - aye Trustee Rock aye Trustee Van Meter aye Trustee Vasquez aye Trustee Vogel aye

APPROVAL OF CLOSED MINUTES

Trustee Atkinson presented the closed minutes from the board of trustees meeting of February 2, 2023.

Trustee Hendrie made the following motion:

• That the minutes from the February 2, 2023 Board of Trustees meeting be approved as presented and remain closed.

Trustee Rock seconded the motion which passed via the following roll call vote:

Trustee Atkinson aye Trustee Bodnaruk aye Trustee Figueroa aye Trustee Flaherty abstain Trustee Giertz aye Trustee Hendrie aye Trustee Lyons aye Trustee Rock aye Trustee Van Meter aye Trustee Vasquez aye Trustee Vogel aye

CHAIRPERSON'S REPORT

Trustee Atkinson briefly commented how he is happy to be living in the State of Illinois where the higher education system values academic freedom. He also mentioned the board policy regarding communication, and he reminded the trustees of the importance of following that policy.

EXECUTIVE DIRECTOR'S REPORT

Ms. Suzanne Mayer followed up Trustee Atkinson's comments regarding the communication policy. Ms. Mayer asked Ms. Kristen Houch to provide details for the upcoming SUAA Legislative Reception including the date and time of the reception. Ms. Suzanne Mayer concluded by providing an update on the DEI/Procurement Officer position and stated that SURS has filled the position. Ms. Shauna Clayborn will begin employment in that role with SURS on March 21, 2023.

BOARD TRAVEL

Trustee Giertz made the following motion:

• That the SURS Board of Trustees travel to attend conferences or trainings listed on the March 2023 list of Upcoming Training Opportunities be approved and that all resulting allowable expenses consistent with SURS travel policy be reimbursed.

Trustee Rock seconded the motion which passed via the following roll call vote:

Trustee Atkinson aye Trustee Bodnaruk aye Trustee Figueroa aye Trustee Flaherty aye Trustee Giertz aye Trustee Hendrie aye Trustee Lyons aye Trustee Rock aye

Trustee Van Meter aye Trustee Vasquez aye Trustee Vogel aye

Copies of the SURS memorandums titled "Board Training Requirements and Travel Approval" and "Upcoming Training Opportunities" are incorporated in these minutes as Exhibit 1 and Exhibit 2.

REVIEW OF COMMITTEE ACTIONS

Administration Committee

Trustee Van Meter presented the following motion which passed via the roll call vote listed below:

That based on the recommendation from SURS staff and CBIZ, the Administration Committee approve that a 5% salary increase be budgeted to fund the salary program.

> Trustee Atkinson aye Trustee Bodnaruk aye Trustee Figueroa aye Trustee Flaherty aye Trustee Giertz aye Trustee Hendrie aye Trustee Lyons aye Trustee Rock aye Trustee Van Meter aye Trustee Vasquez aye Trustee Vogel aye

Trustee Van Meter presented the following motion which passed via the roll call vote listed below:

• That based on the recommendation from SURS staff and CBIZ, the Administration Committee approve that the pay range be moved upward by 4%.

Trustee Atkinson

aye aye

Trustee Bodnaruk Trustee Figueroa Trustee Flaherty

aye absent

aye

Trustee Giertz Trustee Hendrie Trustee Lyons

aye aye

Trustee Rock Trustee Van Meter

aye aye

Trustee Vasquez

aye

Trustee Vogel

nay

Trustee Van Meter presented the following motion which passed via the roll call vote listed below:

• That based on the recommendation from SURS staff and CBIZ, the Administration Committee approve that \$25,000 be approved to fund the Star Award Program.

Trustee Atkinson aye Trustee Bodnaruk aye Trustee Figueroa aye Trustee Flaherty aye Trustee Giertz aye Trustee Hendrie aye Trustee Lyons aye Trustee Rock aye Trustee Van Meter aye Trustee Vasquez aye Trustee Vogel aye

Trustee Van Meter presented the following motion which passed via the roll call vote listed below:

• That the updated vacation policy be approved as presented.

Trustee Atkinson aye Trustee Bodnaruk aye Trustee Figueroa aye Trustee Flaherty aye Trustee Giertz aye Trustee Hendrie aye Trustee Lyons aye Trustee Rock aye Trustee Van Meter aye Trustee Vasquez aye Trustee Vogel aye

Legal & Legislative Committee

Trustee Rock presented the following motion which passed via the roll call vote listed below:

• That SURS formally oppose Senate Bill 2152 Treasurer Proxy Voting Bill and Senate Bill 1235 IEA Part-time/Adjunct Bill.

Trustee Atkinson aye Trustee Bodnaruk aye Trustee Figueroa aye Trustee Flaherty aye Trustee Giertz aye Trustee Hendrie aye Trustee Lyons aye Trustee Rock aye Trustee Van Meter - aye Trustee Vasquez - aye Trustee Vogel - aye

Audit & Risk Committee

Trustee Giertz presented the following motion which passed via the roll call vote listed below:

• That pursuant to section 40 ILCS 5/1-135, the Audit & Risk Committee direct general counsel to report the updated fraud matter discussed in closed session to the appropriate state's attorney and relevant law enforcement agencies for further investigation.

Trustee Atkinson aye Trustee Bodnaruk aye Trustee Figueroa aye Trustee Flaherty aye Trustee Giertz aye Trustee Hendrie aye Trustee Lyons aye Trustee Rock aye Trustee Van Meter aye Trustee Vasquez aye Trustee Vogel aye

REPORT OF INVESTMENT COMMITTEE ACTION

Trustee Hendrie reported on the specific action items taken by the Investment Committee during the March 9, 2023 Investment Committee meeting. These items are referenced in greater detail in the Investment Committee meeting minutes of March 9, 2023.

TRUSTEE ELECTION UPDATE

Ms. Kelly Carson provided an update regarding the overall trustee election process. Ms. Carson went over the details for the upcoming election that will take place in May 2024. She provided information regarding expiring terms, open seats and deadlines for filing petitions to run for those openings. A request for proposal (RFP) will be issued on Monday, March 13, 2023 to begin the search for a vendor to help assist SURS with the election process. Ms. Carson said the board's selection of the finalist will occur during the June 2023 Board of Trustees meeting.

CREATION OF AD HOC COMMITTEE FOR EXECUTIVE SEARCH

Trustee Giertz made the following motion:

- That the following trustees serve on the Ad Hoc Committee for the CIO/Executive Search.
 - o Trustee Atkinson, Trustee Flaherty, Trustee Giertz, Trustee Hendrie (chair) and Trustee Vasquez.

Trustee Figueroa seconded the motion which passed via the following roll call vote:

Trustee Atkinson aye Trustee Bodnaruk aye Trustee Figueroa aye Trustee Flaherty - aye Trustee Giertz aye Trustee Hendrie aye Trustee Lyons - aye Trustee Rock aye Trustee Van Meter aye Trustee Vasquez aye Trustee Vogel aye

PERSONAL ITEMS

There were no personal items brought before the board of trustees.

CLOSED SESSION

Trustee Vogel moved that the SURS Board of Trustees go into closed session pursuant to §2(c)(11) of the Illinois Open Meetings Act to consider the sale or purchase of securities or investments or to consider an investment contract. Trustee Rock seconded the motion which passed via the following roll call vote:

Trustee Atkinson aye Trustee Bodnaruk aye Trustee Figueroa aye Trustee Flaherty aye Trustee Giertz aye Trustee Hendrie aye Trustee Lyons - aye Trustee Rock - aye Trustee Van Meter aye Trustee Vasquez - aye Trustee Vogel aye

RETURN TO OPEN SESSION

The open meeting resumed session at 10:41 a.m.

INFORMATIONAL ITEMS NOT REQUIRING COMMITTEE ACTION

1. Exhibit 3 - General Counsel's FOIA Report

- 2. Exhibit 4 Comparative Financial Reports and Budget Variance
- 3. Exhibit 5 Member Services Division Report
- 4. Exhibit 6 Retirement Saving Plan Update for the Quarter Ending December 31, 2022

PUBLIC COMMENT

There were no public comments presented to the SURS Board of Trustees.

TRUSTEE COMMENT

There were no trustee comments presented to the SURS Board of Trustees.

There was no further business brought before the board and Trustee Vasquez moved that the meeting be adjourned. The motion was seconded by Trustee Rock which passed via the following roll call vote:

Trustee Atkinson aye Trustee Bodnaruk aye Trustee Figueroa aye Trustee Flaherty aye Trustee Giertz aye Trustee Hendrie aye Trustee Lyons aye Trustee Rock - aye Trustee Van Meter aye Trustee Vasquez - aye Trustee Vogel aye

Respectfully submitted,

Ms. Suzanne M. Mayer

Executive Director and Secretary, Board of Trustees

SMM:cm



MEMORANDUM

TO: Board of Trustees

FROM: Ms. Suzanne Mayer

Executive Director

RE: Board Training Requirements and Travel Approval

DATE: February 23, 2023

In order to assist Trustees in obtaining the 8 hours of annual training required by Public Act 96-0006, staff has developed the attached list of upcoming training opportunities. This list will be updated and provided to the Trustees with the regular meeting materials.

Public Act 96-0006 also requires that all Board travel be approved by a majority of Trustees in order to qualify for reimbursement of expenses in accordance with the Board's Travel Approval and Expense Reimbursement Policy. Each Trustee is eligible to be reimbursed for two out-of-state trips, each fiscal year, for educational purposes. SURS is a voting member of the Council of Institutional Investors ("CII"). In March of 2013, the SURS travel policy was amended, to provide that attendance at the semi-annual meetings of CII not be included in the two-per-year limit for board member attendance at educational conferences, since such conferences are not educational meetings, rather, are working meetings of an organization of which SURS is a member.

Staff Recommends that the following motions be approved at this time:

• That the Board of Trustees travel to attend conferences or trainings listed on the March 2023 list of Upcoming Training Opportunities be approved and that all resulting allowable expenses consistent with SURS travel policy be reimbursed.



State Universities Retirement System Schedule of

Upcoming Training Opportunities

As of March 2023

SURS Board/Committee Meetings for 2023

SURS Board and Committee Meetings	April 20, 2023
SURS Board and Committee Meetings	June 1-2, 2023
SURS Board and Committee Meetings	September 7-8, 2023
SURS Board and Committee Meetings	October 19, 2023
SURS Board and Committee Meetings	December 7-8, 2023

→ New Item

Title: ESG Investing
Subject Matter: ESG Investment Topics
Sponsor: Pensions & Investments
Date: April 11-12, 2023
Location: Chicago, IL

Title: 7th Annual Real Estate Midwest Forum

TBD

Subject Matter: Various Investment Topics

Sponsor: Markets Group Date: April 19, 2023

Location: University Club - Chicago, IL

Registration Fee: TBD

Registration Fee:

Title: 9th Annual Midwest Institutional Forum

Subject Matter: Various Investment Topics

Sponsor: Markets Group
Date: Mary 23, 2023

Location: University Club - Chicago, IL

Registration Fee: TBD

Title: 2023 Public Funds Roundtable
Subject Matter: Various Investment Topics
Sponsor: Institutional Investor

Sponsor: Institutional Investor Date: April 25-26, 2023

Location: The Beverly Hilton – Los Angeles, CA

Registration Fee: TBD







Legal Department

March 2023 Freedom of Information Act Requests Received Since Last Report:

FOIA Number	Name	Affiliation (if any)	Information Requested	Date Responded	Commercial Request?
2023-43	Victor Brashears	CRR at Boston College	Requested a copy of the SURS 2022 Actuarial Valuation report.	11/18/2022	No
2023-44	John Kindt	Annuitant	Requested year 2022 emails, memos, and communiques discussing, proposing, or relating to the dissolution of the SURS Members Advisory Committee (SURSMAC) and the removal of SURSMAC from the SURS website, including the legal authority, justifications, and rationales.	12/12/2022	No
2023-45	Nanette Lee	Preqin	Requested a list of all hedge funds and fund of hedge funds in which SURS is an investor; for each hedge fund and fund of hedge funds, any records that would show some or all of the following information: month by month market value of SURS in each fund from April 1, 2022, to September 30, 2022, month by month amount invested by SURS in each fund from April 1, 2022, to September 30, 2022, month by month net returns (net of fees) earned by SURS on its investment in each fund from April 1, 2022, to September 30, 2022.		Yes
2023-46	Gregg Gethard	PEI Media	Requested documentation from the Committee and Board meetings on December 8, 2022, and December 9, 2022.	12/28/2022	Yes
2023-47	Disha Suresh	PEI Media	Requested documentation from the Committee and Board meetings on December 8, 2022, and December 9, 2022.	12/28/2022	Yes
2023-48	Will Tuten	eVestment	Requested documentation from the Committee and Board meetings on December 8, 2022, and December 9, 2022.	12/29/2022	Yes
2023-49	Andre Johnson	SURS Member	Requested a copy of member file.	12/20/2022	No
2023-50	Matthew McCue	FIN News	Requested documentation from the Committee and Board meetings on December 8, 2022, and December 9, 2022.	12/29/2022	Yes
2023-51	Business Coordinator	Sign In Solutions	Requested documentation concerning the bid submitted on September 16, 2022, RFP-25-23-01 - Staffing Services. Please update if it is still under evaluation or awarded. If awarded, please share the awarded vendor's name.	12/29/2022	Yes
2023-52	Genevieve Rappold	COGFA	Requested the number of felons who have had their pensions forfeited in the last 10 years.	12/21/2022	No

2023-53	Josh Bliss	Bloomberg	Requested the following for private equity, private debt, real assets, and real estate, reported by fund for Q3 2022, the following data: fund name, vintage year, commitment date, committed capital, invested capital, distributions, current market value, since inception Net IRR and MOIC. For hedge funds and multi-asset strategies, the data reported by fund for the current portfolio's holdings: fund name, investment strategy, fund domicile, initial allocation size, funding date, current market values, performance and returns since inception.	12/29/2022	Yes
2023-54	Gregg Gethard	PEI Media	Requested whether the SURS Board approved the 2023 Private Equity Pacing Plan proposed by Aksia.	Withdrew request	yes
2023-55	Spencer Couts	University of Southern California	Requested the Capital Market Assumptions used by FABF, including copies of these assumptions from 1995 through 2022. Also requested Capital Market Assumptions provided by industry consultants (such as NEPC, Wilshire, Aon, Callan, Mercer, or JP Morgan Capital Market Assumptions) over this same time period.	1/23/2023	No
2023-56	Blake Scott	S&P Global	Requested the most recent and complete portfolio of investment portfolio holdings. Specifically, the CUSIP (or other identifiers), Issuer Name, Coupon, Maturity, Par/principal Value and Bond Value for each fixed income position held (internally or externally), as well as the CUSIP (or other identifiers), Issuer Name, Shares Held, and Value for each equity position held (internally or externally). Additionally, if any of your portfolio positions are managed externally, please provide the name of the external manager responsible for these assets and indicate which positions they manage.	1/30/2023	Yes
2023-57	Shane Lammers	Annuitant	Requested all physical and digital records and communications that were created, sent or received by SURS representatives from May 1st, 2021, through January 15th, 2023, that relate to, discuss, or are in regard to any or all aspects of the retirement or annuity process, determination or outcome for a member file. This request is intended to include all communications internal and external of SURS as well as telephone texts, voicemails and digitally transcribed voice messages, as well as any physical or digital notes taken by SURS employees, to include messages, notes and connotations within any digitized or computer systems utilized by SURS internally or externally.	1/30/2023	No
2023-58	Melquisedic Ceballos	With Intelligence	Requested SURS Defined Contribution (SMP)'s assets under management (AUM): both your current and target asset allocation dated and separated by asset class in percentage form ideally to, two decimal places, details of all the investment managers and funds you invest in across all asset classes as of January 19, 2023, looking for details including standard data such as: Management company and corresponding Investment (Fund) Name, committed values and current markets values and investment date for each fund, please provide the information broken by asset class including hedge fund/absolute return, real estate, and private credit/debt.	1/30/2023	Yes

					_,
2023-59	Steven Schupbach	Open the Books	Requested all active employees which were submitted to SURS for pension benefits for the year 2022 broken down by employee, in electronic format and emailed. This data should include the following data items: employee name, employer name, employer zip code, wages, contribution amount, months of service.	2/1/2023	No
2023-60	Steven Schupbach	Open the Books	Requested all retired employees which are paid a monthly pension annuity broken down by employee and year, in electronic format and emailed for the year 2022. This data should include the following data items: first name, middle initial, last name, retirement date, year, hire date (or pension start date), last employer name, last employer zip code and monthly annuity amount.	2/1/2023	No
2023-61	Roshan Inchody	Pitchbook	Requested quarterly public records from 2Q 2022 up to 4Q 2022 the following information: Names and vintage years of all private equity, venture capital, mezzanine, distressed, real estate/REIT, debt and infrastructure partnerships in your plan's portfolio, Commitments made to each partnership, Contributions drawn down since inception. Distributions made to your entity to date by each individual partnership. Net Asset Value of each partnership. Internal rates of return (IRRs) for each partnership with and without the use of credit facility. Please note if the IRRs are not net. Investment multiple (TV/PI) for each individual partnership. The dollar amount of "total management fees and costs paid" for each individual partnership. Date as of which all the above data was calculated. Names of all alternative asset partnerships partially and fully sold by your plan including date of sale. For each fund, please indicate whether or not the fund uses Subscription Credit Facilities. Also requesting a copy of any disclosable documents which contain some or all of the following information: Names of all hedge fund holdings (including hedge fund of funds) in your plan's portfolio. Month by Month Market Value for each hedge fund holding (including hedge fund of funds) since your plan's initial investment up to 4Q 2022. Month by Month Contributions to each hedge fund holding (including hedge fund of funds) since your plan's initial investment up to 4Q 2022. Month by Month Returns (net of fees) earned by SURS for each hedge fund holding (including hedge fund of funds) since initial investment up to 4Q 2022.	2/15/2023	Yes
2023-62	Marissa Brewer	None listed	Requested list of all deceased SURS members (name, age, and date of death) whose deaths occurred from 7/1/22 to 12/31/22 for the following: University of Illinois at Urbana-Champaign, University of Illinois System, employees located in Urbana-Champaign, State Universities Civil Service System, SURS, University of Illinois Alumni Association, and University of Illinois Foundation.	2/1/2023	No
2023-63	Haley Parker	Preqin	Requested Standard Investment Report as of September 30, 2022, and a copy of your Distribution information as of June 30, 2022, including your private equity and real estate investments.	Pending	Yes

Exhibit 3

					LAHIDICS
2023-64	Maria Raciel Toroy	With Intelligence	Requested metrics for fund investments on private debt and real estate funds: Vintage year, Commitment, Funded Commitment, Unfunded Commitment, Distributions, Market Value, IRR (Net/Gross), PIC, DPI, RVPI, TVPI.	Pending	Yes
2023-65	David Combes	None listed	Requested all prior addresses on file for a member.	2/8/2023	No
2023-66	Disha Suresh	PEI Media	Requested Meeting materials from the investment committee and board of trustees' meetings of SURS which took place on 2 February 2023.	2/15/2023	Yes
2023-67	Dylan Johnston	With Intelligence	Requested documentation on real assets and private equity commitments were awarded at the February 2 Investment Committee Meeting.	2/15/2023	Yes
2023-68	Nicholas Martino	eVestment	Requested February 2, 2023, Meeting of the Investment Committee: All investment related documents, materials, and/or presentations, including those by external managers and/or consultants (and any approved meeting minutes), February 2, 2023, Meeting of the Board of Trustees: All investment related documents, materials, and/or presentations, including those by external managers and/or consultants (and any approved meeting minutes), and February 3, 2023, Educational Session of the Board of Trustees: All investment related documents, materials, and/or presentations, including those by external managers and/or consultants (and any approved meeting minutes).	2/15/2023	Yes
2023-69	Austin Verthein	COGFA	Requested data on pension impact note of HB 1645 (Wilhour), in which benefits would be capped at \$132,900 regardless of member status. For the analysis, we thought it would be relevant to include the following information, current average Tier 1 and Tier 2 salaries, current average Tier 1 and Tier 2 annuities (with the assumption there won't be many, if any, Tier 2 annuitants.), total number of Tier 1 annuitants, and the number of Tier 1 annuitants who make over the pension payout cap in the bill.	2/20/2023	No
2023-70	Megan Gogerty	Bourey Law Offices	Requested information on a SURS member.	2/15/2023	No

STATE UNIVERSITIES RETIREMENT SYSTEM OF ILLINOIS Statement of Fiduciary Net Position as of December 31, 2022 With Comparative Reporting Entity Totals as of December 31, 2021

Assets	Defined Benefit Pension Plan	Other Employee Benefit Plan	Custodial Funds	Total Dec 31, 2022	Total Dec 31, 2021
Assets					
Cash and short-term investments	272,127,901	1,735,895	5,204,343	279,068,139	692,359,657
Receivables					
Members	10,078,668	-	2,373,123	12,451,791	10,350,228
Non-employer contributing entity	(175,482,250)	-	-	(175,482,250)	176,401,944
Federal, trust funds, and other	999,393	-	(45)	999,348	1,229,775
Pending investment sales	-	-	-	-	-
Interest and dividends	54,860,836	350,595	40,907	55,252,338	53,010,131
Total receivables	(109,543,353)	350,595	2,413,985	(106,778,773)	240,992,078
Prepaid expenses	57,434	-	-	57,434	57,434
Investments, at fair value					
Equity investments	7,968,181,618	50,921,722	5,941,494	8,025,044,834	10,033,225,336
Fixed income investments	5,471,151,835	34,964,122	4,079,577	5,510,195,534	6,491,019,305
Real estate investments	2,335,855,258	14,927,593	1,741,736	2,352,524,587	1,773,899,145
Alternative investments	6,389,739,174	40,834,476	4,764,524	6,435,338,174	5,132,739,640
Mutual fund and variable annuities		-		<u>-</u>	
Total investments	22,164,927,885	141,647,913	16,527,331	22,323,103,129	23,430,883,426
Securities lending collateral	-	-	-	-	-
Capital assets, at cost, net of accum deprec	17,833,011	-	-	17,833,011	12,790,592
Total assets	22,345,402,878	143,734,403	24,145,659	22,513,282,940	24,377,083,187
Liabilities					
Benefits payable	13,789,118	_	-	13,789,118	12,950,353
Refunds payable	-	-	-	-	-
Securities lending collateral	-	-	-	-	-
Payable to brokers for unsettled trades	-	-	-	-	-
Reverse repurchase agreements	-	-	-	-	-
Investment expenses payable	9,409,416	60,132	7,016	9,476,564	11,331,413
Administrative expenses payable	4,544,759	-	18,750	4,563,509	36,938,552
Contributions due to third-party administrator	-	-	7,356,127	7,356,127	4,380,169
Total liabilities	27,743,293	60,132	7,381,893	35,185,318	65,600,487
Net Position					
Restricted for pensions	22,317,659,585	-	-	22,317,659,585	24,149,976,792
Restricted for other employee benefits	-	143,674,271	-	143,674,271	147,957,693
Restricted for other governments		-	16,763,766	16,763,766	13,548,215
Total net position	22,317,659,585	143,674,271	16,763,766	22,478,097,622	24,311,482,700
-					

STATE UNIVERSITIES RETIREMENT SYSTEM OF ILLINOIS Statement of Changes in Fiduciary Net Position for the Quarter Ended December 31, 2022 With Comparative Reporting Entity Totals for the Year Ended December 31, 2021

	Defined Benefit Pension Plan	Other Employee Benefit Plan	Custodial Funds	Totals Dec 31, 2022	Totals Dec 31, 2021
Additions					
Contributions					
Employers	29,501,496	-	6,298,778	35,800,274	32,523,537
Non-employer contributing entity	1,056,341,028	-	41,701,772	1,098,042,800	1,050,639,501
Members	151,807,575	-	62,076,915	213,884,490	199,829,611
Total Contributions	1,237,650,099		110,077,465	1,347,727,564	1,282,992,649
Investment Income					
Net appreciation					
in fair value of investments	(66,668,383)	-	-	(66,668,383)	740,252,386
Interest	89,961,914	-	-	89,961,914	94,753,112
Dividends	115,028,086	-	-	115,028,086	102,648,907
Securities lending	1,209,983	-		1,209,983	4,341,229
	139,531,600	-	-	139,531,600	941,995,634
Less investment expense					
Asset management expense	58,048,923	-	-	58,048,923	48,432,067
Securities lending expense	99,020	-	-	99,020	390,711
Net investment income	81,383,657	-	<u>-</u>	81,383,657	893,172,856
Total additions	1,319,033,756	-	110,077,465	1,429,111,221	2,176,165,505
Deductions					
Benefits	1,473,253,912	1,044,282	-	1,474,298,194	1,648,673,932
Refunds of contributions	38,915,106	-	-	38,915,106	35,133,477
Contributions sent to			108,155,567	108,155,567	98,493,230
third-party administrator Administrative expense	- 12,328,558	-	726,878	13,055,436	98,493,230 12,072,279
·		4.044.000	,		
Total deductions	1,524,497,576	1,044,282	108,882,445	1,634,424,303	1,794,372,918
Net increase	(205,463,820)	(1,044,282)	1,195,020	(205,313,082)	381,792,587
Fiduciary net position					
Beginning of year	22,523,123,405	144,718,553	15,568,746	22,683,410,704	23,929,690,113
Fiduciary net position					
End of year	22,317,659,585	143,674,271	16,763,766	22,478,097,622	24,311,482,700



Date: March 10, 2023
To: Board of Trustees
From: Tara R. Myers

Re: SURS Variance Analysis – All Plans (excluding Investments) – 2nd Quarter Fiscal Year

2023 Administrative Expenses

Attached is the Summary of Administrative Expenses for All Plans (excluding Investments) through the 2nd Quarter of Fiscal Year 2023 (July 1, 2022 – December 31, 2022). The total non-capital variance is underbudget by 10.30%. Below is the explanation of the significant variances.

Expense Line Item	Variance	Explanation
Total Personnel Expenses	Under by \$1,172,405	The budget is based on a full staff. Several open positions existed in FY23 because of turnover and delays in hiring. Vacancies that were budgeted but not yet filled include the CDO, CBO, IT positions, and MSR positions.
IT/EDP Equipment Repairs and Maintenance	Over by \$57,807	Overage due to timing. The variance included \$37k spent for firewall support in December that was budgeted to occur in January (3 rd quarter).
Statistical and Tabulation Services	Over by \$329,936	This line item includes Statistical & Tabulation expenses, as well as PAS related expense items. In Q1 and Q2, \$507k was spent on the PAS project although the total budget for this project (\$1,488k) was all budgeted in the month of June. Therefore, PAS expenses will be overbudget until June.
Auditing and Management Services	Under by \$48,897	Included in the Q1 budget was \$44k for an Employer Audit that has not occurred yet. The Employer Audit will likely happen in Q3 or Q4.
Legal Counsel	Under by \$114,209	Legal expenses are underbudget due to timing of invoices.
Actuarial Consulting	Under by \$83,805	Spending for special projects performed by the actuaries is down year-to-date compared to the budgeted amounts. Special projects spending varies depending on Board and General Assembly needs.
Professional and Artistic Services	Under by \$301,705	Legal budgeted \$72k of expense in Q1 and Q2 that has not yet been incurred. RSP/DCP was also under budget for Voya rep expense by



		\$74k. \$100k was budgeted for recruitment and relocation and \$2k was spent in FY23.
Travel	Under by \$39,779	Travel expenses should ramp upward as the year progresses.
Office Supplies	Under by \$25,915	Office supplies were overbudgeted. We expect this trend to continue through FY23. Supply use is down since employees have returned to the office after being primarily at home during COVID.
IT/EDP Supplies and Operating Equipment	Under by \$25,041	EDP Supplies are underbudget due to timing of invoices and an evenly spread budget. The EDP equipment budget of \$10k is for new hire equipment, which has \$2k of spending through Q2.

State Universities Retirement System Statement of Administrative Expenses - All Plans As of December 31, 2022

	Prior						
	Year To Date	Year To Date	Year To Date	Year To	Date		
	Budget	Actual	Actual	(Under)/Over	Budget		
Personnel Expenses							
Staff Salaries and Wages	7,165,202	6,354,726	6,061,471	(810,475)	(11.31) %		
Staff Health Insurance Benefits	2,074,617	1,832,177	1,741,686	(242,440)	(11.68) %		
Staff Retirement Benefits	863,093	769,757	710,376	(93,338)	(10.81) %		
Staff Payroll Taxes	103,896	87,014	83,296	(16,881)	(16.24) %		
PAS Related Payroll	(166,979)	(176,250)	(24,456)	(9,271)	5.55 %		
Total Personnel Expenses	10,039,829	8,867,424	8,572,373	(1,172,405)	(11.67) %		
Non-Personnel Expenses							
Shipping, Freight, and Drayage	2,454	2,602	1,354	148	6.04 %		
Office Equipment Repairs and Maintenance	5,402	5,363	4,323	(39)	(0.72) %		
IT/EDP Equipment Repairs and Maintenance	10,000	67,806	65,257	57,807	578.06 %		
Statistical and Tabulation Services	1,333,395	1,663,332	1,351,002	329,936	24.74 %		
Medical Consulting	1,000	69	967	(931)	(93.04) %		
Auditing and Management Services	58,302	9,405	49,887	(48,897)	(83.86) %		
Legal Counsel	283,000	168,791	212,436	(114,209)	(40.35) %		
Actuarial Consulting	229,200	145,395	127,592	(83,805)	(36.56) %		
Professional and Artistic Services	629,706	328,001	274,451	(301,705)	(47.91) %		
Building and Grounds Maintenance	148,972	143,008	86,089	(5,964)	(4.00) %		
Utilities	95,736	81,105	54,438	(14,631)	(15.28) %		
Postage	88,722	119,262	79,448	30,540	34.42 %		
Insurance and Surety	581,000	575,769	441,902	(5,231)	(0.90) %		
Subscriptions and Information Services	35,715	14,095	10,054	(21,620)	(60.53) %		
Board of Trustees Travel and Training	12,500	4,767	644	(7,733)	(61.86) %		
Board of Trustees Meetings	7,500	1,657	1,347	(5,843)	(77.91) %		
Conferences and Seminars	27,125	7,731	2,834	(19,394)	(71.49) %		
Association Dues	14,464	21,526	16,312	7,061	48.82 %		
Employee Training and Tuition	6,750	4,641	30,843	(2,108)	(31.23) %		
Copying, Photographic, and Printing Services	17,220	24,672	16,342	7,452	43.27 %		
Travel	59,560	19,782	1,707	(39,779)	(66.78) %		
Printing Supplies	9,750	18,351	5,623	8,602	88.22 %		
Office Supplies	37,779	11,865	10,252	(25,915)	(68.59) %		
IT/EDP Supplies and Operating Equipment	42,898	17,857	22,189	(25,041)	(58.37) %		
Office Rental	15,998	16,413	11,455	415	2.59 %		
Telephone and Internet Services	151,074	155,516	146,869	4,443	2.94 %		
Total Non-Personnel Expenses	3,905,222	3,628,781	3,025,617	(276,441)	(7.07) %		
Depreciation	610,000	559,231	474,288	(50,769)	(8.32) %		
Total Administrative Expenses	14,555,051	13,055,436	12,072,278	(1,499,615)	(10.30) %		



Date: March 10, 2023
To: Board of Trustees
From: Tara R. Myers

Re: SURS Variance Analysis – Investment Department 2nd Quarter Fiscal Year 2023

Administrative Expenses

Attached is the Summary of Administrative Expenses for the Investment Department through the 2nd Quarter of Fiscal Year 2023 (July 1, 2022 – December 31, 2022). These amounts represent administrative expenses for the Investment department only. The total non-capital variance is underbudget by 15.11%. Below is the explanation of the significant variances.

Expense Line Item	Variance	Explanation
Total Personnel Expenses	Under by \$171,465	The budget is based on a full staff and spread evenly throughout the year. Two open positions existed in Q1 and Q2.
Legal Counsel	Under by \$197,546	Legal expenses are underbudget due to timing of invoices and an evenly spread budget.
Travel	Under by \$19,168	In Q2, it was determined that some travel costs to conferences and/or meetings may be reimbursed to SURS by the hosting investment managers. These reimbursements totaled \$6k in Q2 and were not known when preparing the budget. As these reimbursements continue through the year, it is likely expenses will remain underbudget.

State Universities Retirement System Statement of Administrative Expenses - Investments As of December 31, 2022

	Year To Date	Year To Date	Prior Year To Date	ior Year To Date Year To Da Actual (Under)/Over B	
	Budget	Actual	Actual		
Personnel Expenses					
Staff Salaries and Wages	976,408	837,012	719,489	(139,396)	(14.27) %
Staff Health Insurance Benefits	134,759	123,141	103,802	(11,618)	(8.62) %
Staff Retirement Benefits	115,256	97,260	81,792	(17,996)	(15.61) %
Staff Payroll Taxes	14,158	11,703	10,191	(2,455)	(17.33) %
Total Personnel Expenses	1,240,581	1,069,116	915,274	(171,465)	(13.82) %
Non-Personnel Expenses					
Statistical and Tabulation Services	0	0	41,000	0	0.00 %
Legal Counsel	297,500	99,954	376,264	(197,546)	(66.40) %
Professional and Artistic Services	0	2,300	0	2,300	100.00 %
Subscriptions and Information Services	0	14	0	14	100.00 %
Conferences and Seminars	0	0	75	0	0.00 %
Travel	30,000	10,832	0	(19,168)	(63.89) %
Investment Consulting	425,000	425,000	416,000	0	0.00 %
Custody and Performance Reporting	437,500	437,500	537,500	0	0.00 %
Data Services	107,837	102,019	59,650	(5,818)	(5.39) %
Resources, Conferences, and Dues	91,187	85,516	79,604	(5,671)	(6.21) %
Total Non-Personnel Expenses	1,389,024	1,163,135	1,510,093	(225,889)	(16.26) %
Total Administrative Expenses	2,629,605	2,232,251	2,425,367	(397,354)	(15.11) %

ank	Date	Vendor	Documer	Amour
DISB - The Nort	thern TAccount No: 03	80183372		
	10/6/2022	V-000012AFSCME CHAPTER 31	71890	21,585.4
	10/6/2022	V-000905ARTHUR STUBBS	71891	400.0
	10/6/2022	V-000907BETTY POINTS	71892	268.5
	10/6/2022	V-000013BLACK HAWK COLLEGE ((IN 71893	5,944.8
	10/6/2022	V-000169CLEAR CHOICE HEADSET	ΓS 71894	377.6
	10/6/2022	V-000584CLERK, UNITED STATES	DI 71895	603.7
	10/6/2022	V-000081COOK COUNTY COLLEGE	TI 71896	2,716.0
	10/6/2022	V-000406COOK COUNTY COLLEGE	TI 71897	1,379.0
	10/6/2022	V-000017IL DEPT OF CENTRAL MG	M⁻71898	3,025,807.5
	10/6/2022	V-000019ILLINOIS VALLEY COMMI	JN 71899	420.6
	10/6/2022	V-000378INTERNAL REVENUE SER	VI 71900	1,224.7
	10/6/2022	V-000022LAKE LAND COLLEGE (IN	IS) 71901	1,549.3
	10/6/2022	V-000904MICHELLE LYMAN	71902	400.0
	10/6/2022	V-000111PARKLAND COLLEGE (IN	S) 71903	3,431.0
	10/6/2022	V-000906PATRICK PRINDABLE	71904	239.:
	10/6/2022	V-000049SECRETARY OF STATE	71905	15.0
	10/6/2022	V-000049SECRETARY OF STATE	71906	15.
	10/6/2022	V-000049SECRETARY OF STATE	71907	15.0
	10/6/2022	V-000049SECRETARY OF STATE	71908	15.
	10/6/2022	V-000025STATE UNIVERSITIES AN		23,326.
	10/6/2022	V-000026TRITON COLLEGE (INS)	71910	281.
	10/6/2022	V-000314UNIVERSITY OF ILLINOIS		2,336.
	10/13/2022	V-000304AFLAC	71912	177.
	10/13/2022	V-000180AMEREN ILLINOIS	71913	12,760.
	10/13/2022	V-000165AREA WIDE REPORTING		220.
	10/13/2022	V-000136AT&T	71915	1,544.
	10/13/2022	V-000251BREEZE COURIER	71916	12.
	10/13/2022	V-000591 BREEZE COOKIEK V-000587BRIGHT START COLLEGE		100.
	10/13/2022	V-000367BRIGITI START COLLEGE V-000783BYRON CLARK	71918	167.
	10/13/2022	V-000783BTRON CLARK V-000808C-U AT HOME	71918	
				60.
	10/13/2022	V-000142CHAMPAIGN HUMANE SO		450.
	10/13/2022	V-000096CHAMPAIGN MULTIMEDI		485.
	10/13/2022	V-000213COMCAST CABLE & INTE		213.
	10/13/2022	V-000807DAILY BREAD SOUP KITC		60.
	10/13/2022	V-000386DAVIS-HOUK MECHANIC		18,571.
	10/13/2022	V-000015DEFERRED COMPENSATI		11,817.
	10/13/2022	V-000176EASTERN ILLINOIS FOOI		210.
	10/13/2022	V-000498GARY SINISE FOUNDATI		450.
	10/13/2022	V-000018IL DEPT OF CENTRAL MG		3,439.
	10/13/2022	V-000173IL DEPT OF CENTRAL MG		25,258.
	10/13/2022	V-000174IL DEPT OF CENTRAL MG		2,430.
	10/13/2022	V-000004IL DEPT OF CENTRAL MG		162,199.
	10/13/2022	V-000908INSIGHT SOFTWARE SO		1,260.
	10/13/2022	V-000910JEFFERY & LAUREL SODE	ER\$ 71933	358.2
	10/13/2022	V-000429NEOPOST USA INC	71934	15,000.0
	10/13/2022	V-000545SERVICEMASTER JANITO	RI 71935	9,787.3
	10/13/2022	V-000737STEFANIE NORRIS	71936	118.4
	10/13/2022	V-000652T-MOBILE	71937	141.5
	10/13/2022	V-000045TECHNOLOGY MANAGEM	EN 71938	154.3
	10/13/2022	V-000030TECHNOLOGY MANAGEM	EN 71939	1,050.7

10/13/2022	V-000011URBANA/CHAMPAIGN SANI 71941	220.40
10/13/2022	V-000651VOYA INSTITUTIONAL PLAN 71942	51,825.50
10/13/2022	V-000651VOYA INSTITUTIONAL PLAN 71943	13,675.00
10/20/2022	V-000180AMEREN ILLINOIS 71944	2,615.91
10/20/2022	V-000681CAPFINANCIAL PARTNERS, 71945	18,750.00
10/20/2022	V-000058CHEMICAL MAINTENANCE, 71946	16.95
10/20/2022	V-000164ILLINOIS AMERICAN WATE 71947	126.47
10/20/2022	V-000059SECOND EXECUTIVE PARK 71948	458.67
10/20/2022	V-000184UPCLOSE PRINTING 71949	3,115.59
10/27/2022	V-000304AFLAC 71950	177.08
10/27/2022	V-000186AMERICAN MESSAGING 71951	28.50
10/27/2022	V-000567BAILEY EDWARD DESIGN I 71952	1,800.00
10/27/2022	V-000587BRIGHT START COLLEGE S. 71953	100.00
10/27/2022	V-000015DEFERRED COMPENSATION 71954	11,817.72
10/27/2022	V-000911ESTATE OF JAMES RANNEY 71955	594.38
10/27/2022	V-000898FASPRINT 71956	4,643.25
10/27/2022	V-000782GFL ENVIRONMENTAL 71957	592.23
10/27/2022	V-000018IL DEPT OF CENTRAL MGM ⁻ 71958	3,439.34
10/27/2022	V-000173IL DEPT OF CENTRAL MGM 71959	25,549.75
10/27/2022	V-000174IL DEPT OF CENTRAL MGM 71960	2,431.50
10/27/2022	V-000004IL DEPT OF CENTRAL MGM 71961	164,217.88
10/27/2022	V-000164ILLINOIS AMERICAN WATE 71962	491.47
10/27/2022	V-000056SPRITZ JEWELERS 71963	137.88
10/27/2022	V-000011URBANA/CHAMPAIGN SANI 71964	328.59
10/27/2022	V-000356WALZ LABEL AND MAILING 71965	257.78
10/28/2022	V-000173IL DEPT OF CENTRAL MGM ⁻ 71966	25,549.75
11/3/2022	V-000012AFSCME CHAPTER 31 71967	22,497.71
11/3/2022	V-000136AT&T 71968	1,547.31
11/3/2022	V-000013BLACK HAWK COLLEGE (IN 71969	5,944.84
11/3/2022	V-000584CLERK, UNITED STATES DI 71970	603.73
11/3/2022	V-000081COOK COUNTY COLLEGE TI 71971	2,752.00
11/3/2022	V-000406COOK COUNTY COLLEGE TI 71972	1,464.00
11/3/2022	V-000912DUCE CONSTRUCTION CON 71973	31,870.00
11/3/2022	V-000821EXECUTIVE COACHING COI71974	5,000.00
11/3/2022	V-000211GARTNER INC 71975	44,800.00
11/3/2022	V-000017IL DEPT OF CENTRAL MGM 71976	2,991,914.82
11/3/2022	V-000019ILLINOIS VALLEY COMMUN 71977	420.63
11/3/2022	V-000378INTERNAL REVENUE SERVI 71978	1,224.73
11/3/2022	V-000022LAKE LAND COLLEGE (INS) 71979	1,549.30
11/3/2022	V-000111PARKLAND COLLEGE (INS) 71980	3,431.05
11/3/2022	V-000544RAMIREZ ASSET MANAGEM 71981	126,181.14
11/3/2022	V-000254STATE STREET GLOBAL AD 71982	8,129.50
11/3/2022	V-00025STATE UNIVERSITIES ANNI 71983	23,259.13
11/3/2022	V-000045TECHNOLOGY MANAGEMEN 71984	146.01
11/3/2022	V-000030TECHNOLOGY MANAGEMEN 71985	1,050.70
11/3/2022	V-000030TECHNOLOGY MANAGEMEN 71983 V-000026TRITON COLLEGE (INS) 71986	281.67
11/3/2022	V-000314UNIVERSITY OF ILLINOIS C71987	2,407.00
11/3/2022	V-000011URBANA/CHAMPAIGN SANI 71988	2,407.00
11/3/2022	V-000164ILLINOIS AMERICAN WATE 71989	128.30
11/3/2022	V-000429NEOPOST USA INC 71990	15,000.00
11/10/2022	V-000304AFLAC 71991	177.08
11/10/2022	V-000165AREA WIDE REPORTING SE71992	510.00
11/10/2022	V-000041BACON & VAN BUSKIRK 71993	488.00

11/10/2022	V-000587BRIGHT START COLLEGE S. 71994	100.00
11/10/2022	V-000015DEFERRED COMPENSATION 71995	11,267.72
11/10/2022	V-000018IL DEPT OF CENTRAL MGM 71996	3,439.34
11/10/2022	V-000173IL DEPT OF CENTRAL MGM 71997	25,283.25
11/10/2022	V-000174IL DEPT OF CENTRAL MGM 71998	2,501.63
11/10/2022	V-000004IL DEPT OF CENTRAL MGM 71999	161,982.55
11/10/2022	V-000545SERVICEMASTER JANITORI 72000	9,787.31
11/10/2022	V-000652T-MOBILE 72001	142.62
11/17/2022	V-000328ALPHA CONTROLS & SERVI 72002	172.00
11/17/2022	V-000180AMEREN ILLINOIS 72003	9,991.39
11/17/2022	V-000169CLEAR CHOICE HEADSETS 72004	377.00
11/17/2022	V-000213COMCAST CABLE & INTERN 72005	223.40
11/17/2022	V-000271MYRON CORP 72006	349.43
11/17/2022	V-000256NEWEGG.COM 72007	29.99
11/17/2022	V-000059SECOND EXECUTIVE PARK 72008	1,082.17
11/17/2022	V-000114ULINE 72009	173.31
11/17/2022	V-000228WATTS COPY SYSTEMS 72010	228.71
11/22/2022	V-000304AFLAC 72011	177.08
11/22/2022	V-000587BRIGHT START COLLEGE S. 72012	100.00
11/22/2022	V-000015DEFERRED COMPENSATION 72013	14,170.96
11/22/2022	V-000018IL DEPT OF CENTRAL MGM 72014	3,439.34
11/22/2022	V-000173IL DEPT OF CENTRAL MGM 72015	25,283.25
11/22/2022	V-000174IL DEPT OF CENTRAL MGM 72016	2,503.47
11/22/2022	V-000004IL DEPT OF CENTRAL MGM 72017	161,982.55
11/22/2022	V-000343PARAMETRIC PORTFOLIO A 72018	94,411.00
12/1/2022	V-000207A&R MECHANICAL CONTRA 72019	6,328.42
12/1/2022	V-000328ALPHA CONTROLS & SERVI 72020	471.00
12/1/2022	V-000186AMERICAN MESSAGING 72021	27.00
12/1/2022	V-000136AT&T 72022	1,544.86
12/1/2022	V-000567BAILEY EDWARD DESIGN I 72023	7,560.00
12/1/2022	V-000251BREEZE COURIER 72024	13.80
12/1/2022	V-000569BULLDOG DISPOSAL SERVI 72025	368.04
12/1/2022	V-00068COUNCIL OF INSTITUTION, 72026	16,459.85
12/1/2022	V-000386DAVIS-HOUK MECHANICAL 72027	2,511.48
12/1/2022	V-000380DAVIS-HOOK MECHANICAL 72027 V-000782GFL ENVIRONMENTAL 72028	315.11
12/1/2022	V-000164ILLINOIS AMERICAN WATE 72029	488.62
12/1/2022	V-000575QUADIENT, INC 72030	482.72
	V-00045TECHNOLOGY MANAGEMEN 72031	145.89
12/1/2022	V-000045TECHNOLOGY MANAGEMEN 72032	
12/1/2022 12/1/2022	V-000522TOP QUALITY ROOFING CO 72033	1,050.70 630.00
	V-000064WORKSRIGHT SOFTWARE, 72034	
12/1/2022	•	3,684.00
12/8/2022	V-000304AFLAC 72035	177.08
12/8/2022	V-000012AFSCME CHAPTER 31 72036	22,942.88
12/8/2022	V-000013BLACK HAWK COLLEGE (IN 72037	6,095.80
12/8/2022	V-000587BRIGHT START COLLEGE S. 72038	100.00
12/8/2022	V-000584CLERK, UNITED STATES DI 72039	603.73
12/8/2022	V-000081COOK COUNTY COLLEGE TI 72040	2,752.00
12/8/2022	V-000406COOK COUNTY COLLEGE TI 72041	1,479.00
12/8/2022	V-000015DEFERRED COMPENSATION 72042	14,168.70
12/8/2022	V-000821EXECUTIVE COACHING COI 72043	5,000.00
12/8/2022	V-000017IL DEPT OF CENTRAL MGM 72044	2,983,403.68
12/8/2022	V-000018IL DEPT OF CENTRAL MGM 72045	3,439.34
12/8/2022	V-000173IL DEPT OF CENTRAL MGM ⁻ 72046	25,492.25

12/8/2022 12/8/2022	V-000164ILLINOIS AMERICAN WATE 72049 V-000019ILLINOIS VALLEY COMMUN 72050	64.06 420.63
12/8/2022	V-000378INTERNAL REVENUE SERVI 72051	1,224.73
12/8/2022	V-000676KENNETH ZOLNIERCZYK 72052	7,592.78
12/8/2022	V-000022LAKE LAND COLLEGE (INS) 72053	1,557.77
12/8/2022	V-000819LESTER PALMER 72054	450.00
12/8/2022	V-000214NAGDCA 72055	600.00
12/8/2022	V-000111PARKLAND COLLEGE (INS) 72056	3,431.05
12/8/2022	V-000816PATRICIA RUSTEMEYER 72057	323.86
12/8/2022	V-000059SECOND EXECUTIVE PARK 72058	1,479.37
12/8/2022	V-000545SERVICEMASTER JANITORI 72059	9,787.31
12/8/2022	V-000917SILVER MACHINE SHOP 72060	150.00
12/8/2022	V-000237STAPLES BUSINESS CREDI 72061	399.89
12/8/2022	V-000025STATE UNIVERSITIES ANNI 72062	23,287.64
12/8/2022	V-000026TRITON COLLEGE (INS) 72063	281.67
12/8/2022	V-000314UNIVERSITY OF ILLINOIS (72064	2,407.00
12/8/2022	V-000395WORLDSHARP TECHNOLOG 72065	189.95
12/15/2022	V-000180AMEREN ILLINOIS 72066	9,495.14
12/15/2022	V-000558ENCHOICE 72067	59,000.00
12/15/2022	V-000899INSTITUTE OF INTERNAL A 72068	377.00
12/15/2022	V-000009POSTMASTER 72069	275.00
12/15/2022	V-000278PRISM 72070	500.00
12/21/2022	V-000304AFLAC 72071	177.08
12/21/2022	V-000180AMEREN ILLINOIS 72072	2,892.29
12/21/2022	V-000165AREA WIDE REPORTING SE 72073	340.00
12/21/2022	V-000587BRIGHT START COLLEGE S. 72074	100.00
12/21/2022	V-000213COMCAST CABLE & INTERN 72075	223.40
12/21/2022	V-000015DEFERRED COMPENSATION 72076	14,199.72
12/21/2022	V-000018IL DEPT OF CENTRAL MGM 72077	3,206.39
12/21/2022	V-000173IL DEPT OF CENTRAL MGM 72078	25,601.25
12/21/2022	V-000174IL DEPT OF CENTRAL MGM 72079	2,223.35
12/21/2022	V-000004IL DEPT OF CENTRAL MGM 72080	164,638.38
12/21/2022	V-000378INTERNAL REVENUE SERVI 72081	1,224.73
12/21/2022	V-000773JULIE LAUT 72082	325.00
12/21/2022	V-000429NEOPOST USA INC 72083	15,000.00
12/21/2022	V-000652T-MOBILE 72084	140.44
12/21/2022	V-000011URBANA/CHAMPAIGN SANI 72085	219.13
12/21/2022	V-000356WALZ LABEL AND MAILING 72086	320.44
12/29/2022	V-000328ALPHA CONTROLS & SERVI 72087	1,765.00
12/29/2022	V-000028PITNEY BOWES INC 72088	35,000.00
		11 101 225 24

Total for 2DISB 11,181,235.34

Bank	Date	Vendor	Document No	Amount
1MAIN - The Northern		Venuoi	Document No	Amount
	10/6/2022	V-000900NICHOLE HEMMING	71000150002140	1,524.00
	10/6/2022	V-000279KELLY CARSON	71000150002141	100.00
	10/6/2022	V-000276SPHERION STAFFING LLC	71000150002142	4,677.58
	10/6/2022	V-000239CARAHSOFT TECHNOLOGY	71000150002143	1,266.70
	10/6/2022	V-000063DOUGLAS WESLEY	71000150002144	324.40
	10/6/2022	V-000438JEFFEREY SAIGER	71000150002145	1,285.88
		V-000262CALLAN ASSOCIATES INC		80,750.00
		V-000246UNIVERSITY PROFESSION		444.50
		V-000020ISEA RETIREES	71000150002148	3,840.00
	10/6/2022	V-000014CITY COLLEGES OF CHICA		258,282.46
			71000150002150	1,150.00
		V-000477MEETINGZONE, INC	71000150002151	653.00
	10/6/2022		71000150002152	12,225.40
		V-000247UNIVERSITY PROFESSION V-000437ITECH SOLUTIONS GROUF		702.00
	10/6/2022 10/13/2022		71000150002154	2,501.50
	10/13/2022	V-000558ARSIA CA LLC V-000551FOLEY & LARDNER LLP	71000150002155	191,249.67 7,843.00
	10/13/2022	V-000331FOLET & LARDNER LLP V-000147INSIGHT PUBLIC SECTOR		460.64
	10/13/2022		71000150002157	379.04
			71000150002150	381.25
	10/13/2022	V-000513ZONES LLC	71000150002153	32,000.00
		V-000171ILLINOIS PRESS ASSOCIA		75.65
		V-000123QUICKSILVER MAILING SE		2,637.43
	10/13/2022	V-000516MEKETA INVESTMENT GRO		31,729.16
		V-000499BARBER & DEATLEY, INC	71000150002164	59,832.00
	10/13/2022	V-000297PROPIO LANGUAGE SERVI		41.60
	10/13/2022	V-000287CONSOLIDATED COMMUNI	71000150002166	1,042.87
	10/13/2022	V-000007UNITED PARCEL SERVICE	71000150002167	135.07
	10/13/2022	V-000586PLANTS ETC	71000150002168	146.22
	10/13/2022	V-000276SPHERION STAFFING LLC	71000150002169	4,991.36
	10/13/2022	V-000577PAYFLEX SYSTEMS USA, II	71000150002170	470.83
	10/13/2022		71000150002171	58.79
	10/13/2022		71000150002172	51.25
			71000150002173	37,915.00
	10/13/2022		71000150002174	120.00
	10/13/2022		71000150002175	496.79
	-, -, -	V-000493AMAZON CAPITAL SERVIC		32.78
	10/17/2022	V-000468COLLIN VAN METER	71000150002177	224.63
	10/20/2022	V-000342TIMETRADE SYSTEMS, INC		17,000.00
		V-000238MRC INFORMATION TECH! V-000565OTTOSEN DINOLFO		31,356.25
		V-000365OTTOSEN DINOLFO V-000682VITECH	71000150002180 71000150002181	3,925.00 257,500.00
		V-00082VITECH V-000287CONSOLIDATED COMMUNI		7,420.58
		V-000392GLASS LEWIS & CO, LLC		29,000.00
	10/20/2022	V-00054GABRIEL, ROEDER, SMITH		98,052.33
	10/20/2022		71000150002101	225.00
			71000150002186	14,492.50
	10/20/2022		71000150002100	1,111.97
			71000150002187	3,319.70
		V-000007UNITED PARCEL SERVICE		124.45
		V-000276SPHERION STAFFING LLC		6,916.08
	10/20/2022		71000150002191	6,010.00
		•	71000150002192	73.56
		V-000295SOFTWARE HARDWARE IN		378.00
		V-000480JON CAGLE	71000150002194	1,032.15
	10/20/2022	V-000540STARWIND SOFTWARE	71000150002195	500.00

10/20/2022	V-000493AMAZON CAPITAL SERVIC		105.96
10/27/2022	V-000258ATIVO CAPITAL MANAGEM	71000150002197	182,495.31
10/27/2022	V-000172THE NORTHERN TRUST CO	71000150002198	18,357.38
10/27/2022	V-000660MANAGED BUSINESS SOL	71000150002199	47,307.00
10/27/2022	V-000200THOMSON WEST	71000150002200	1,439.80
10/27/2022	V-000240PRUDENTIAL GROUP INSU	71000150002201	2,067.02
10/27/2022	V-000147INSIGHT PUBLIC SECTOR	71000150002202	437.10
10/27/2022	V-000224WINDSTREAM	71000150002203	88.79
10/27/2022	V-000428ICE MILLER LLP	71000150002204	1,869.00
10/27/2022	V-000099NAPPA	71000150002205	700.00
10/27/2022	V-000263GARCIA HAMILTON & ASS	71000150002206	127,349.24
10/27/2022	V-000248STOCKS OFFICE FURNITU		6,000.00
10/27/2022	V-000549MORGAN, LEWIS & BOCKI		23,167.50
10/27/2022	V-000090MAYER BROWN LLP	71000150002209	9,532.50
10/27/2022	V-000033ROGARDS	71000150002210	475.90
10/27/2022	V-000583BIVIUM CAPITAL PARTNER		445,166.65
10/27/2022	V-000079OFFICE DEPOT	71000150002211	447.48
10/27/2022	V-000257LM CAPITAL GROUP	71000150002212	117,605.61
10/27/2022	V-000400GLADIUS CAPITAL MANAG		134,590.53
10/27/2022	V-000596ADP, LLC	71000150002214	2,343.68
10/27/2022	V-0000390ADF, EEC V-000007UNITED PARCEL SERVICE		109.66
10/27/2022	V-000269EARNEST PARTNERS, LLC		278,380.56
10/27/2022	V-000209EARNEST PARTNERS, LLC V-000182VERIZON WIRELESS	71000150002217	2,350.48
10/27/2022	V-000182VERIZON WIRELESS V-000276SPHERION STAFFING LLC		6,465.84
10/27/2022	V-000276SPHERION STAFFING LLC V-000572LINEA SOLUTIONS	71000150002219	
	V-000577PAYFLEX SYSTEMS USA, I		127,142.50 470.83
10/27/2022 10/27/2022	V-000577PATFLEX STSTEMS USA, II V-000548K&L GATES LLP	71000150002221	4,468.40
	V-000348R&L GATES LLP V-000814AMERICAN PEST CONTROL		
10/27/2022 10/27/2022	V-000614AMERICAN PEST CONTROL V-000576CORESTREAM	71000150002223	150.00 58.79
10/27/2022			1,398.40
	V-000123QUICKSILVER MAILING SE		
10/27/2022	V-000513ZONES LLC V-000682VITECH	71000150002226 71000150002227	56,237.61
10/27/2022			3,189.88
10/27/2022	V-000283NORTHERN ILLINOIS UNIV		1,144.70
10/27/2022	V-000156SUZANNE MAYER	71000150002229	468.11
10/27/2022	V-000260NEUBERGER BERMAN	71000150002230	561,855.48
10/27/2022	V-000183CHANNING CAPITAL MANA		146,885.88
10/27/2022	V-000573CREDIT SUISSE SECURITI		406,456.00
10/27/2022	V-000493AMAZON CAPITAL SERVIC		119.98
10/27/2022	V-000194BLOOMBERG FINANCE LP		6,915.00
10/27/2022	V-000248STOCKS OFFICE FURNITU		1,371.76
10/27/2022	V-000179RHUMBLINE ADVISERS	71000150002236	56,562.00
10/27/2022	V-000335ICCTA	71000150002237	1,200.00
11/3/2022	V-000454SEICO, INC	71000150002238	2,030.00
11/3/2022	V-000147INSIGHT PUBLIC SECTOR		2,423.30
11/3/2022	V-000548K&L GATES LLP	71000150002240	4,513.00
11/3/2022	V-000295SOFTWARE HARDWARE IN		74.00
11/3/2022	V-000513ZONES LLC	71000150002242	50,413.62
11/3/2022	V-000289RICOH USA INC	71000150002243	25,839.52
11/3/2022	V-000229STRATEGIC GLOBAL ADVI		340,509.57
11/3/2022	V-000276SPHERION STAFFING LLC		6,755.62
11/3/2022	V-000493AMAZON CAPITAL SERVIC		67.43
11/3/2022	V-000811RETIREAWARE	71000150002247	3,901.50
11/3/2022	V-000143KIM POLLITT	71000150002248	403.27
11/3/2022	V-000047MICHAELS CATERING	71000150002249	84.00
11/3/2022	V-000223CETESOFTWARE	71000150002250	2,897.36
11/3/2022	V-000014CITY COLLEGES OF CHICA		255,758.85
11/3/2022	V-000344HUBER & ASSOCIATES, IN		2,520.00
11/3/2022	V-000576CORESTREAM	71000150002253	12,484.04

11/3/2022	V-000020ISEA RETIREES	71000150002254	3,862.50
11/3/2022	V-000005TOMASINE ROMANO	71000150002255	1,150.00
11/3/2022	V-000247UNIVERSITY PROFESSION		707.00
11/3/2022	V-000246UNIVERSITY PROFESSION		446.50
11/3/2022	V-000644ARIEL INVESTMENTS, LLC		272,388.98
11/10/2022	V-000200THOMSON WEST	71000150002259	3,010.02
11/10/2022	V-000276SPHERION STAFFING LLC		9,578.86
11/10/2022	V-000099NAPPA	71000150002261	350.00
11/10/2022	V-000166CU HARDWARE COMPANY		3.59
11/10/2022	V-000147INSIGHT PUBLIC SECTOR		475.82
11/10/2022	V-000079OFFICE DEPOT	71000150002264	289.34
11/10/2022	V-000007UNITED PARCEL SERVICE		84.41
11/10/2022	V-000301FEATHERSTUN, GAUMER,	71000150002266	2,420.50
11/10/2022	V-000163MONDRIAN INVESTMENT I	71000150002267	294,295.06
11/10/2022	V-000549MORGAN, LEWIS & BOCKI	71000150002268	27,517.50
11/10/2022	V-000499BARBER & DEATLEY, INC	71000150002269	47,511.00
11/10/2022	V-000576CORESTREAM	71000150002270	58.79
11/10/2022	V-000577PAYFLEX SYSTEMS USA, II	71000150002271	470.83
11/10/2022	V-000397KELLY VALLE	71000150002272	2,640.49
11/10/2022	V-000297PROPIO LANGUAGE SERVI	71000150002273	123.52
11/10/2022	V-000516MEKETA INVESTMENT GRO		31,729.16
11/10/2022	V-000171ILLINOIS PRESS ASSOCIA		90.10
11/10/2022	V-000437ITECH SOLUTIONS GROUP		2,501.50
11/10/2022	V-000586PLANTS ETC	71000150002277	146.22
11/10/2022	V-000682VITECH	71000150002277	150,000.00
11/10/2022	V-000529SURFACE 51, INC	71000150002270	5,725.00
11/10/2022	V-000525JACQUELINE HOHN	71000150002275	129.99
11/10/2022	V-000320NCPERS	71000150002280	2,330.00
11/10/2022	V-000520NCFERS V-000513ZONES LLC	71000150002281	7,483.98
	V-00031320NL3 LLC V-000817SOLSTEIN CAPITAL LLC	71000150002282	78,724.96
11/10/2022			
11/10/2022	V-000477MEETINGZONE, INC	71000150002284	653.00
11/10/2022	V-000156SUZANNE MAYER	71000150002285	2,460.96
11/10/2022	V-000218T ROWE PRICE ASSOCIATION		327,651.79
11/10/2022	V-000212LAZER'S EDGE OFFICE AU		90.00
11/17/2022	V-000444CONFIDENTIAL ON-SITE P		319.46
11/17/2022	V-000900NICHOLE HEMMING	71000150002289	541.96
11/17/2022	V-000366STEVEN ROCK	71000150002290	212.24
11/17/2022	V-000007UNITED PARCEL SERVICE		558.86
11/17/2022	V-000368LEXISNEXIS RISK SOLUTI		150.00
11/17/2022	V-000123QUICKSILVER MAILING SE		2,087.97
11/17/2022	V-000287CONSOLIDATED COMMUN		7,940.01
11/17/2022	V-000202CONNOR COMPANY	71000150002295	57.22
11/17/2022	V-000033ROGARDS	71000150002296	475.90
11/17/2022	V-000079OFFICE DEPOT	71000150002297	401.46
11/17/2022	V-000493AMAZON CAPITAL SERVIC	71000150002298	124.76
11/17/2022	V-000051HERRIOTT'S COFFEE COM	71000150002299	426.00
11/17/2022	V-000224WINDSTREAM	71000150002300	89.03
11/17/2022	V-000276SPHERION STAFFING LLC	71000150002301	5,951.88
11/17/2022	V-000814AMERICAN PEST CONTROL	71000150002302	150.00
11/17/2022	V-000034LEVI RAY & SHOUP INC	71000150002303	33,940.75
11/17/2022	V-000131PANTHEON VENTURES US	71000150002304	17,983.16
11/17/2022	V-000054GABRIEL, ROEDER, SMITH		5,433.33
11/17/2022	V-000347KRISTEN HOUCH	71000150002306	110.63
11/17/2022	V-000347KRISTEN HOUCH	71000150002307	129.38
11/17/2022	V-000596ADP, LLC	71000150002307	2,349.27
11/17/2022	V-000660MANAGED BUSINESS SOL		36,328.00
11/17/2022	V-000238MRC INFORMATION TECHI		18,237.50
11/17/2022	V-000236MRC INFORMATION FECTION V-000034LEVI RAY & SHOUP INC	71000150002310	27,042.50
11/1//2022	V-UUUUDHLEVI KAT & SHUUP INC	11000120005211	27,U 4 2.3U

11/17/2022	11/17/2022	V 000244 HUBER & ACCOCIATES IN	71000150002212	27 204 22
11/22/2022	11/17/2022	· · · · · · · · · · · · · · · · · · ·		27,286.32
11/22/2022				
11/22/2022				
11/22/2022				
11/22/2022				
11/22/2022				
11/22/2022				
11/22/2022				
11/22/2022				
11/22/2022				
11/22/2022 V-000516PHILLIP A DEAL 71000150002324 570.20 11/22/2022 V-000682VITECH 71000150002325 792,000.00 11/22/2022 V-000642VITECH 71000150002326 792,000.00 11/22/2022 V-000444CONFIDENTIAL ON-SITE P 71000150002327 253.00 11/22/2022 V-000449AMAZON CAPITAL SERVIC 71000150002329 94.80 11/22/2022 V-0000493AMAZON CAPITAL SERVIC 71000150002339 94.80 11/22/2022 V-0000493AMAZON CAPITAL SERVIC 71000150002330 27.66 11/22/2022 V-0000493AMAZON CAPITAL SERVIC 71000150002331 221.93 12/1/2022 V-0000493AMAZON CAPITAL SERVIC 71000150002331 321.93 12/1/2022 V-0000493AMAZON CAPITAL SERVIC 71000150002331 314,621.63 12/1/2022 V-000193PUGH CAPITAL MANAGEMI 71000150002333 114,621.63 12/1/2022 V-000193PUGH CAPITAL MANAGEMI 71000150002334 3,500.60 12/1/2022 V-000565OTTOSEN DINOICO 71000150002334 3,500.60 12/1/2022 V-000548K&L GATES LLP 71000150002334 3,500.60 12/1/2022 V-000099MAYER BROWN LLP 71000150002335 432.00 12/1/2022 V-000182VERIZON WIRELESS 71000150002336 5,042-50 12/1/2022 V-0000276SPHERION STAFFING LLC 71000150002338 6,058-10 12/1/2022 V-000283-NORTHERN ILLINOIS UNIV 71000150002339 1,144-70 12/1/2022 V-000283NORTHERN ILLINOIS UNIV 71000150002339 1,144-70 12/1/2022 V-000283RICOH USA INC 71000150002341 73.50 12/1/2022 V-000289RICOH USA INC 71000150002341 73.50 12/1/2022 V-000353ICCTA 71000150002344 1,200.00 12/1/2022 V-00035ICCTA 71000150002344 1,200.00 12/1/2022 V-00035ICCTA 71000150002344 1,200.00 12/1/2022 V-00033ROGARDS 71000150002345 42.80 12/8/2022 V-000576CORESTREAM 71000150002345 42.80 12/8/2022 V-000576CORESTREAM 71000150002345 42.80 12/8/2022 V-000576CORESTREAM 71000150002345 42.80 12/8/2022 V-000576CORESTREAM 71000150002345 150.00 12/8/2022 V-0005				
11/22/2022 V-000525JACQUELINE HOHN 71000150002325 730.20 11/22/2022 V-000444CONFIDENTIAL ON-SITE P 71000150002327 253.00 11/22/2022 V-000123QUICKSILVER MAILING SF 71000150002328 1,431.58 11/22/2022 V-000493AMAZON CAPITAL SERVIC 71000150002339 94.86 11/22/2022 V-000097UNITED PARCEL SERVICE 71000150002331 27.26 12/1/2022 V-000493AMAZON CAPITAL SERVIC 71000150002331 221.93 12/1/2022 V-000493MAZON CAPITAL SERVIC 71000150002331 306,868.83 12/1/2022 V-000493MAZON CAPITAL SERVIC 71000150002333 114,621.68 12/1/2022 V-000193PUGH CAPITAL MANAGEMI 71000150002333 114,621.68 12/1/2022 V-000565OTTOSEN DINOLFO 71000150002334 3,500.00 12/1/2022 V-000548KBL GATES LLP 71000150002335 432.00 12/1/2022 V-000182VERIZON WIRELESS 71000150002334 3,500.00 12/1/2022 V-000276SPHERION STAFFING LLC 71000150002337 2,408.89 12/1/2022 V-000513ZONES LLC 71000150002338 6,558.10 12/1/2022 V-000528IRCOH USA INC 710001				
11/22/2022 V-000682VITECH 71000150002326 792,000.00 11/22/2022 V-000442CONFIDENTIAL ON-SITE P 71000150002327 253.00 11/22/2022 V-000123QUICKSILVER MAILING SE 71000150002329 94.80 11/22/2022 V-000493AMAZON CAPITAL SERVIC 71000150002339 27.26 12/1/2022 V-000493AMAZON CAPITAL SERVIC 71000150002331 221.93 12/1/2022 V-000493AMAZON CAPITAL SERVIC 71000150002332 306,868.83 12/1/2022 V-000193PUGH CAPITAL MANAGEMI 71000150002333 114,621.68 12/1/2022 V-000193PUGH CAPITAL MANAGEMI 71000150002334 3,500.00 12/1/2022 V-000558OTTOSEN DINOLFO 71000150002335 432.00 12/1/2022 V-000548K&L GATES LLP 71000150002335 5,042.50 12/1/2022 V-000182VERIZON WIRELESS 71000150002335 5,042.50 12/1/2022 V-000182VERIZON WIRELESS 71000150002337 2,408.89 12/1/2022 V-000283NORTHERN ILLINOIS UNIV 71000150002339 1,144.70 12/1/2022 V-000283NORTHERN ILLINOIS UNIV 71000150002339 1,144.70 12/1/2022 V-000513ZONES LLC 7100015				
11/22/2022 V-000123QUICKSILVER MAILING SE 71000150002327 253.00 11/22/2022 V-000493AMAZON CAPITAL SERVIC 71000150002329 94.80 11/22/2022 V-0000493AMAZON CAPITAL SERVIC 71000150002330 27.26 12/1/2022 V-0000493AMAZON CAPITAL SERVIC 71000150002331 221.93 12/1/2022 V-0000493AMAZON CAPITAL SERVIC 71000150002331 221.93 12/1/2022 V-000040XPONANCE INC 71000150002332 306,868.83 12/1/2022 V-000193PUGH CAPITAL MANAGEMI 71000150002333 114,621.68 12/1/2022 V-000193PUGH CAPITAL MANAGEMI 71000150002333 114,621.68 12/1/2022 V-000548K&L GATES LLP 71000150002335 432.00 12/1/2022 V-000099MAYER BROWN LLP 71000150002335 432.00 12/1/2022 V-000099MAYER BROWN LLP 71000150002336 5,042.50 12/1/2022 V-0000276SPHERION STAFFING LLC 71000150002337 2,408.89 12/1/2022 V-000237SPHERION STAFFING LLC 71000150002339 1,144.70 12/1/2022 V-000289RICOH USA INC 71000150002339 1,144.70 12/1/2022 V-000289RICOH USA INC 71000150002334 73.50 12/1/2022 V-000289RICOH USA INC 71000150002341 73.50 12/1/2022 V-000664ANNA DEMPSEY 71000150002341 73.50 12/1/2022 V-000666CU HARDWARE COMPANY 71000150002341 126,185.00 12/8/2022 V-000166CU HARDWARE COMPANY 71000150002344 1,200.00 12/8/2022 V-000166CU HARDWARE COMPANY 71000150002344 1,200.00 12/8/2022 V-000572LINEA SOLUTIONS 71000150002344 1,200.00 12/8/2022 V-000576SPHERION STAFFING LLC 71000150002344 1,200.00 12/8/2022 V-000576SPHERION STAFFING LLC 71000150002345 42.80 12/8/2022 V-000576SPHERION STAFFING LLC 71000150002345 42.80 12/8/2022 V-000576CORESTREAM 71000150002345 166.88 12/8/2022 V-000577PAYFLEX SYSTEMS USA, II 71000150002345 162,479.16 162/8/2022 V-000578DAYER SYSTEMS USA, II 71000150002355 166.88 12/8/2022 V-000578PAYFLEX SYSTEMS USA, II 71000150002355 150.00 12/8/2022 V-000058LEXISNEXIS RISK SOLUTI: 71000150002355 150.00 12/8/2022 V-000058LEXISNEXIS RISK SOLUTI: 71000150002355 1,50.00 12/8/2022 V-000058LEXISNEXIS RISK SOLUTI: 71000150002355 1,50.00 12/8/2022 V-000058LEXISNEXIS RISK SOLUTI: 71000150002355 1,50.00 12/8/2022 V-000058LEXISNEXIS				
11/22/2022 V-000123QUICKSILVER MAILING SE 71000150002328 94.80 11/22/2022 V-000097WINTED PARCEL SERVICE 71000150002330 27.26 12/1/2022 V-0000493AMAZON CAPITAL SERVIC 71000150002331 221.93 12/1/2022 V-0000493AMAZON CAPITAL SERVIC 71000150002331 221.93 12/1/2022 V-000040XPONANCE INC 71000150002332 306,868.83 12/1/2022 V-0000565OTTOSEN DINOLFO 71000150002333 114,621.68 12/1/2022 V-000565OTTOSEN DINOLFO 71000150002334 3,500.00 12/1/2022 V-000568K&L GATES LLP 71000150002335 432.00 12/1/2022 V-000548K&L GATES LLP 71000150002335 432.00 12/1/2022 V-000548K&L GATES LLP 7100150002335 432.00 12/1/2022 V-00076SPHERION STAFFING LLC 71000150002337 2,408.89 12/1/2022 V-000269MAYER BROWN LLP 7100150002338 6,058.10 12/1/2022 V-000276SPHERION STAFFING LLC 71000150002338 6,058.10 12/1/2022 V-000283NORTHERN ILLINOIS UNIX 71000150002339 1,144.70 12/1/2022 V-000283NORTHERN ILLINOIS UNIX 71000150002340 11,868.49 12/1/2022 V-000389RICOH USA INC 71000150002341 73.50 12/1/2022 V-000864ANNA DEMPSEY 71000150002342 121.00 12/1/2022 V-000572LINEA SOLUTIONS 71000150002343 126,185.00 12/1/2022 V-000335ICCTA 71000150002344 1,200.00 12/8/2022 V-000335ROGARDS 71000150002344 1,200.00 12/8/2022 V-000335ROGARDS 71000150002344 1,200.00 12/8/2022 V-000366CU HARDWARE COMPANY 71000150002344 4,634.05 12/8/2022 V-000576SPHERION STAFFING LLC 71000150002344 4,634.05 12/8/2022 V-000576SPHERION STAFFING LLC 71000150002344 4,634.05 12/8/2022 V-000576SPHERION STAFFING LLC 71000150002345 42.80 12/8/2022 V-000576SPHERION STAFFING LLC 71000150002345 12/8/202 12/8/2022 V-000576SPHERION STAFFING LLC 71000150002355 162,479.16 12/8/2022 V-000586CULTN NANDES STAFFING LOC 1000150002355 150.00 12/8/2022 V-000648CULTN STAFFING LOC 1000150002355 1,150.00 1				
11/22/2022 V-000493AMAZON CAPITAL SERVIC 71000150002329 27.26 11/22/2022 V-0000493AMAZON CAPITAL SERVIC 71000150002331 221.93 12/1/2022 V-0000493PRAMZON CAPITAL SERVIC 71000150002332 306,868.83 12/1/2022 V-000193PUGH CAPITAL MANAGEM 71000150002333 114,621.68 12/1/2022 V-000565-OTTOSEN DINOLFO 71000150002334 3,500.00 12/1/2022 V-000548K&L GATES LLP 71000150002335 432.00 12/1/2022 V-000548K&L GATES LLP 71000150002335 432.00 12/1/2022 V-000090MAYER BROWN LLP 71000150002335 5,042.50 12/1/2022 V-000090MAYER BROWN LLP 71000150002336 5,042.50 12/1/2022 V-000093NORTHERN ILLINOIS UNIX 71000150002338 6,058.10 12/1/2022 V-000276SPHERION STAFFING LLC 71000150002339 1,144.70 12/1/2022 V-000283NORTHERN ILLINOIS UNIX 71000150002340 11,868.49 12/1/2022 V-000839RICOH USA INC 71000150002341 73.50 12/1/2022 V-000664ANNA DEMPSEY 71000150002341 73.50 12/1/2022 V-000664ANNA DEMPSEY 71000150002341 73.50 12/1/2022 V-000355ICCTA 7100150002344 1,200.00 12/8/2022 V-000335ICCTA 7100150002344 1,200.00 12/8/2022 V-000335ICCTA 7100150002345 42.80 12/8/2022 V-000335ICCTA 7100150002345 42.80 12/8/2022 V-000335ROGARDS 71000150002345 42.80 12/8/2022 V-000335ROGARDS 71000150002346 99.60 12/8/2022 V-000576CORESTREAM 71000150002349 470.83 12/8/2022 V-000576CORESTREAM 71000150002349 470.83 12/8/2022 V-000576CORESTREAM 71000150002349 470.83 12/8/2022 V-000576CORESTREAM 71000150002351 162,479.16 12/8/2022 V-000368LEXISNEXIS RISK SOLUTI-71000150002351 162,479.16 12/8/2022 V-000499BARBER & DEATLEY, INC 71000150002353 3,102.98 12/8/2022 V-000499BARBER & DEATLEY, INC 71000150002355 1,150.00 12/8/2022 V-000499BARBER & DEATLEY, INC 71000150002355 1,150.00 12/8/2022 V-000499BARBER & DEATLEY, INC 71000150002355 1,150.00 12/8/2022 V-000036PLANTS ETC 71000150002355 7,501.50 12/8/2022 V-000499BARBER & DEATLEY, INC 71000150002355 7,501.50 12/8/2022 V-000499BARBER & DEATLEY, INC 71000150002356 3,331.50 12/8/2022 V-000447METINGZONE, INC 71000150002365 2,351.50 12/8/2022 V-000468COLLIN VAN METER 710				
11/2/2022 V-000093AMAZON CAPITAL SERVIC T1000150002331 221.93 12/1/2022 V-000493AMAZON CAPITAL SERVIC T1000150002331 221.93 12/1/2022 V-000040XPONANCE INC 71000150002332 306,868.83 12/1/2022 V-000555-OTTOSEN DINOLFO 71000150002333 114,621.68 12/1/2022 V-000565-OTTOSEN DINOLFO 71000150002333 3,500.00 12/1/2022 V-000548K8L GATES LIP 71000150002335 432.00 12/1/2022 V-000090MAYER BROWN LLP 71000150002336 5,042.50 12/1/2022 V-000182VERIZON WIRELESS 71000150002337 2,408.89 12/1/2022 V-000182VERIZON WIRELESS 71000150002338 6,058.10 12/1/2022 V-00026SPHERION STAFFING LLC 71000150002339 1,144.70 12/1/2022 V-000531ZONES LLC 71000150002339 1,144.70 12/1/2022 V-000513ZONES LLC 71000150002340 11,868.49 12/1/2022 V-000599RICOH USA INC 71000150002341 73.50 12/1/2022 V-000664ANNA DEMPSEY 71000150002342 121.00 12/1/2022 V-0005572LINEA SOLUTIONS 71000150002344 1,200.00 12/1/2022 V-000355ICCTA 71000150002344 1,200.00 12/8/2022 V-000335ICCTA 71000150002344 1,200.00 12/8/2022 V-000335ICCTA 71000150002344 1,200.00 12/8/2022 V-000335ICCTA 71000150002344 4,280 12/8/2022 V-000338ROGARDS 71000150002345 42.80 12/8/2022 V-000576SPHERION STAFFING LLC 71000150002347 4,634.05 12/8/2022 V-000576SPHERION STAFFING LLC 71000150002347 4,634.05 12/8/2022 V-000576SPHERION STAFFING LLC 71000150002349 470.83 12/8/2022 V-000576SPHERION STAFFING LLC 71000150002349 470.83 12/8/2022 V-000576SPHERION STAFFING LLC 71000150002349 470.83 12/8/2022 V-000576SPHERION STAFFING TICK 71000150002349 470.83 12/8/2022 V-000576SPHERION STAFFING TICK 71000150002349 470.83 12/8/2022 V-000568RLXISNEXIS RISK SOLUTI 71000150002351 162,479.16 12/8/2022 V-000058RLXISNEXIS RISK SOLUTI 71000150002352 150.00 12/8/2022 V-000499BARBER & DEATLEY, INC 71000150002355 1,150.00 12/8/2022 V-000499BARBER & DEATLEY, INC 71000150002355 1				
12/1/2022 V-000493AMAZON CAPITAL SERVIC 71000150002331 306,868.83 12/1/2022 V-000193PUGH CAPITAL MANAGEMI 71000150002332 314,621.68 12/1/2022 V-000565OTTOSEN DINOLFO 7100150002334 3,500.00 12/1/2022 V-000548K&L GATES LLP 71000150002335 432.00 12/1/2022 V-000990MAYER BROWN LLP 71000150002335 432.00 12/1/2022 V-000182VERIZON WIRELESS 71000150002335 2,408.89 12/1/2022 V-000182VERIZON WIRELESS 71000150002338 6,058.10 12/1/2022 V-000276SPHERION STAFFING LLC 71000150002338 6,058.10 12/1/2022 V-000283NORTHERN ILLINOIS UNIT.71000150002339 1,144.70 12/1/2022 V-000283NORTHERN ILLINOIS UNIT.71000150002339 1,144.70 12/1/2022 V-000283NORTHERN ILLINOIS UNIT.71000150002340 11,868.49 12/1/2022 V-000664ANNA DEMPSEY 71000150002341 73.50 12/1/2022 V-000664ANNA DEMPSEY 71000150002342 121.00 12/1/2022 V-000664ANNA DEMPSEY 71000150002342 121.00 12/1/2022 V-000335ICCTA 71000150002344 1,200.00 12/8/2022 V-000333ICCTA 71000150002345 42.80 12/8/2022 V-000136CU HARDWARE COMPANY 71000150002345 42.80 12/8/2022 V-00033ROGARDS 71000150002345 42.80 12/8/2022 V-000576CORESTREAM 71000150002346 99.60 12/8/2022 V-000576POHERION STAFFING LLC 71000150002344 4,634.05 12/8/2022 V-000576POHERION STAFFING LLC 71000150002345 46.83 12/8/2022 V-000576PORESTREAM 71000150002345 46.83 12/8/2022 V-000576PORESTREM 71000150002345 46.83 12/8/2022 V-000576PORESTREM 71000150002350 166.88 12/8/2022 V-00058PORPOTO LANGUAGE SERVI 71000150002355 162,479.16 12/8/2022 V-00058LEXISNEXIS RISK SOLUTI 71000150002355 150.00 12/8/2022 V-00038EXISNEXIS RISK SOLUTI 71000150002355 150.00 12/8/2022 V-00038EXISNEXIS RISK SOLUTI 71000150002355 1,50.00 12/8/2022 V-000499BARBER & DEATLEY, INC 71000150002355 1,50.00 12/8/2022 V-000499BARBER & DEATLEY, INC 71000150002355 1,50.00 12/8/2022 V-00046UNIVERSITY PROFESSION 71000150002355 1,50.00 12/8/2022 V-00046CULIN VAN METER 71000150002366 3,331.50 12/8/2022 V-00048CULIN GROUP INSUT1000150002366 2,505.11 12/8/2022 V-00048COLIDATED COMMUN 71000150002366 1,042.87 12/8/2022				
12/1/2022 V-000040XPONANCE INC 71000150002332 306,868.83 12/1/2022 V-000193PUGH CAPITAL MANAGEMI 71000150002333 114,621.68 12/1/2022 V-000565OTTOSEN DINOLFO 71000150002334 3,500.00 12/1/2022 V-000548K&L GATES LLP 71000150002335 432.00 12/1/2022 V-000182VERIZON WIRELESS 71000150002337 2,408.89 12/1/2022 V-000182VERIZON WIRELESS 71000150002337 2,408.89 12/1/2022 V-000182VERIZON WIRELESS 71000150002337 3,408.89 12/1/2022 V-000283NORTHERN ILLINOIS UNIX 71000150002338 6,058.10 12/1/2022 V-000283NORTHERN ILLINOIS UNIX 71000150002339 1,144.70 12/1/2022 V-000513ZONES LLC 71000150002340 11,868.49 12/1/2022 V-000513ZONES LLC 71000150002341 73.50 12/1/2022 V-000593RICCH USA INC 71000150002341 73.50 12/1/2022 V-000572LINEA SOLUTIONS 71000150002344 1,200.00 12/1/2022 V-000335ICCTA 71000150002344 1,200.00 12/8/2022 V-00033ROGARDS 71000150002344 1,200.00 12/8/2022 V-00033ROGARDS 71000150002345 42.80 12/8/2022 V-000276SPHERION STAFFING LLC 71000150002347 4,634.05 12/8/2022 V-000576CORESTREAM 71000150002347 4,634.05 12/8/2022 V-000576PHERION STAFFING LLC 71000150002349 470.83 12/8/2022 V-000576PHERIC STAFFING LLC 71000150002351 162,479.16 12/8/2022 V-00058LEXISNEXIS RISK SOLUTI-71000150002351 162,479.16 12/8/2022 V-000058LEXISNEXIS RISK SOLUTI-71000150002351 162,479.16 12/8/2022 V-000058LEXISNEXIS RISK SOLUTI-71000150002355 1,50.00 12/8/2022 V-00049BARBER & DEATLEY, INC 71000150002355 1,50.00 12/8/2022 V-00049BARBER & DEATLEY, INC 71000150002355 2,501.50 12/8/2022 V-00049BARBER & DEATLEY, INC 71000150002356 3,361.50 12/8/2022 V-00048CUL				
12/1/2022 V-000193PUGH CAPITAL MANAGEMI 71000150002333				
12/1/2022 V-000565OTTOSEN DINOLFO 71000150002334 3,500.00 12/1/2022 V-000548K&L GATES LLP 71000150002335 432.00 12/1/2022 V-000090MAYER BROWN LLP 71000150002336 5,042.50 12/1/2022 V-000182VERIZON WIRELESS 71000150002337 2,408.89 12/1/2022 V-000263NORTHERN ILLINOIS UNIX 71000150002339 1,144.70 12/1/2022 V-000283NORTHERN ILLINOIS UNIX 71000150002339 1,144.70 12/1/2022 V-000513ZONES LLC 71000150002339 1,144.70 12/1/2022 V-000539RICOH USA INC 71000150002340 11,868.49 12/1/2022 V-000664ANNA DEMPSEY 71000150002341 73.50 12/1/2022 V-000572LINEA SOLUTIONS 71000150002342 121.00 12/1/2022 V-000572LINEA SOLUTIONS 71000150002344 1,200.00 12/8/2022 V-000335ICCTA 71000150002344 1,200.00 12/8/2022 V-000033RGGARDS 71000150002345 42.80 12/8/2022 V-000076SPHERION STAFFING LLC 71000150002347 4,634.05 12/8/2022 V-000276SPHERION STAFFING LLC 71000150002347 4,634.05 12/8/2022 V-000576CORESTREM 71000150002348 12,542.83 12/8/2022 V-000577PAYFLEX SYSTEMS USA, II 71000150002348 12,542.83 12/8/2022 V-000576PROPID LANGUAGE SERVI 71000150002349 470.83 12/8/2022 V-00056MEKETA INVESTMENT GR (71000150002350 106.88 12/8/2022 V-000368LEXISDREXIS RISK SOLUTI: 71000150002351 162,479.16 12/8/2022 V-000123QUICKSILVER MAILING SE 71000150002353 3,102.98 12/8/2022 V-000098CINDY GONES 71000150002355 1,50.00 12/8/2022 V-0000437ITECH SOLUTIONS GROUF 71000150002355 1,50.00 12/8/2022 V-0000437ITECH SOLUTIONS GROUF 71000150002355 1,50.00 12/8/2022 V-000436PLANTS ETC 71000150002355 1,50.00 12/8/2022 V-000682VITECH 71000150002356 3,831.50 12/8/2022 V-000682VITECH 71000150002366 3,831.50 12/8/2022 V-000047MEETINGESOT 71000150002365 3,831.50 12/8/2022 V-00047MEETINGEONE 71000150002365 1,042.87 12/8/2022 V-000438CONSOLIDATED COMMUN 71000150002365 1,042.87 12/8/2022 V-000488CONSOLIDATED COMMUN 71000150002365 1,042.87 12/8/2022 V-000488CONSOLIDATED COMMUN 71000150002366 2,050.11 12/8/2022 V-000488COLLIN VAN METER 71000150002366 2,050.11				
12/1/2022 V-000548K&L GATES LLP 71000150002335 432.00 12/1/2022 V-000090MAYER BROWN LLP 71000150002336 5,042.50 12/1/2022 V-000182VERIZON WIRELESS 71000150002337 2,408.89 12/1/2022 V-000276SPHERION STAFFING LLC 71000150002338 6,058.10 12/1/2022 V-000283NORTHERN ILLINOIS UNIX 71000150002339 1,144.70 12/1/2022 V-000289RICOH USA INC 71000150002340 11,868.49 12/1/2022 V-000289RICOH USA INC 71000150002341 73.50 12/1/2022 V-000664ANNA DEMPSEY 71000150002342 121.00 12/1/2022 V-000572LINEA SOLUTIONS 71000150002344 1,200.00 12/8/2022 V-000166CU HARDWARE COMPANY 71000150002344 1,200.00 12/8/2022 V-000166CU HARDWARE COMPANY 71000150002345 4,634.05 12/8/2022 V-000276SPHERION STAFFING LLC 71000150002347 4,634.05 12/8/2022 V-000576CORESTREAM 71000150002349 470.83 12/8/2022 V-00057PROPIO LANGUAGE SERVI 71000150002359 106.88 12/8/2022 V-00058PLANT				
12/1/2022 V-000090MAYER BROWN LLP 71000150002336 5,042.50 12/1/2022 V-000182VERIZON WIRELESS 71000150002337 2,408.89 12/1/2022 V-000276SPHERION STAFFING LLC 71000150002338 6,058.10 12/1/2022 V-000283NORTHERN ILLINOIS UNIV 71000150002349 11,868.49 12/1/2022 V-000289RICOH USA INC 71000150002341 73.50 12/1/2022 V-000664ANNA DEMPSEY 71000150002342 121.00 12/1/2022 V-000572LINEA SOLUTIONS 71000150002343 126,185.00 12/1/2022 V-000335ICCTA 71000150002344 1,200.00 12/8/2022 V-000166CU HARDWARE COMPANY 71000150002345 42.80 12/8/2022 V-000276SPHERION STAFFING LLC 71000150002345 4,634.05 12/8/2022 V-000276SPHERION STAFFING LLC 71000150002347 4,634.05 12/8/2022 V-000576CORESTREAM 71000150002348 12,542.83 12/8/2022 V-000577PAYFLEX SYSTEMS USA, II 71000150002349 470.83 12/8/2022 V-000516MEKETA INVESTMENT GRC 71000150002351 162,479.16 12/8/2022 V-000516MEKETA INV				
12/1/2022 V-000182VERIZON WIRELESS 71000150002337 2,408.89 12/1/2022 V-000276SPHERION STAFFING LLC 71000150002338 6,058.10 12/1/2022 V-000283NORTHERN ILLINOIS UNIX 71000150002339 1,144.70 12/1/2022 V-000513ZONES LLC 71000150002340 11,868.49 12/1/2022 V-000664ANNA DEMPSEY 71000150002342 121.00 12/1/2022 V-000572LINEA SOLUTIONS 71000150002343 126,185.00 12/1/2022 V-000335ICCTA 71000150002344 1,200.00 12/8/2022 V-000166CU HARDWARE COMPANY 71000150002345 42.80 12/8/2022 V-000033ROGARDS 71000150002346 99.60 12/8/2022 V-000037SPHERION STAFFING LLC 71000150002347 4,634.05 12/8/2022 V-000576SPHERION STAFFING SUSA, II 71000150002347 4,634.05 12/8/2022 V-000576SPHERION STAFFING LLC 71000150002347 4,634.05 12/8/2022 V-000576SPHERION STAFFING LLC 71000150002348 12,542.83 12/8/2022 V-000576SPHERION STAFFING LLC 71000150002350 106.88 12/8/2022 V-00057PAYFLEX SYSTEMS USA, II 71000150002351				
12/1/2022 V-000276SPHERION STAFFING LLC 71000150002338 6,058.10 12/1/2022 V-000283NORTHERN ILLINOIS UNIX 71000150002339 1,144.70 12/1/2022 V-000283NORTHERN ILLINOIS UNIX 71000150002340 11,868.49 12/1/2022 V-000289RICOH USA INC 71000150002341 73.50 12/1/2022 V-000664ANNA DEMPSEY 71000150002342 121.00 12/1/2022 V-000572LINEA SOLUTIONS 71000150002343 126,185.00 12/1/2022 V-000335ICCTA 71000150002344 1,200.00 12/8/2022 V-000166-CU HARDWARE COMPANY 71000150002345 42.80 12/8/2022 V-00033ROGARDS 71000150002345 42.80 12/8/2022 V-000576SPHERION STAFFING LLC 71000150002347 4,634.05 12/8/2022 V-000576CORESTREAM 71000150002349 470.83 12/8/2022 V-000577PAYFLEX SYSTEMS USA, II 71000150002349 470.83 12/8/2022 V-000297PROPIO LANGUAGE SERVI 71000150002350 106.88 12/8/2022 V-000368LEXISNEXIS RISK SOLUTI' 71000150002351 162,479.16 12/8/2022 V-000123QUICKSILVER MAILING				
12/1/2022 V-000283NORTHERN ILLINOIS UNIX 71000150002339 1,144.70 12/1/2022 V-000513ZONES LLC 71000150002340 11,868.49 12/1/2022 V-000289RICCH USA INC 71000150002342 121.00 12/1/2022 V-00064ANNA DEMPSEY 71000150002343 126,185.00 12/1/2022 V-000357LINEA SOLUTIONS 71000150002344 1,200.00 12/8/2022 V-000166CU HARDWARE COMPANY 71000150002346 42.80 12/8/2022 V-000033ROGARDS 71000150002346 99.60 12/8/2022 V-000276SPHERION STAFFING LLC 71000150002347 4,634.05 12/8/2022 V-000576CORESTREAM 71000150002348 12,542.83 12/8/2022 V-000576CORESTREAM 71000150002349 470.83 12/8/2022 V-000577PAYFLEX SYSTEMS USA, II 71000150002350 106.88 12/8/2022 V-000297PROPIO LANGUAGE SERVI 71000150002351 162,479.16 12/8/2022 V-000368LEXISNEXIS RISK SOLUTI 71000150002352 150.00 12/8/2022 V-000123QUICKSILVER MAILING SE 71000150002353 3,102.98 12/8/2022 V-000098CINDY GONES				
12/1/2022 V-000513ZONES LLC 71000150002340 11,868.49 12/1/2022 V-000289RICOH USA INC 71000150002341 73.50 12/1/2022 V-000664ANNA DEMPSEY 71000150002342 121.00 12/1/2022 V-000572LINEA SOLUTIONS 71000150002344 1,200.00 12/8/2022 V-000166CU HARDWARE COMPANY 71000150002345 42.80 12/8/2022 V-00033ROGARDS 71000150002346 99.60 12/8/2022 V-000276SPHERION STAFFING LLC 71000150002347 4,634.05 12/8/2022 V-000576CORESTREAM 71000150002348 12,542.83 12/8/2022 V-000576CORESTREAM 71000150002349 470.83 12/8/2022 V-000577PAYFLEX SYSTEMS USA, II 71000150002350 106.88 12/8/2022 V-000516MEKETA INVESTMENT GRC 71000150002351 162,479.16 12/8/2022 V-000368LEXISNEXIS RISK SOLUTI 71000150002352 150.00 12/8/2022 V-000123QUICKSILVER MAILING SE 71000150002353 3,102.98 12/8/2022 V-000098CINDY GONES 71000150002355 1,150.00 12/8/2022 V-000098CINDY				
12/1/2022 V-000289RICOH USA INC 71000150002341 73.50 12/1/2022 V-000664ANNA DEMPSEY 71000150002342 121.00 12/1/2022 V-000572LINEA SOLUTIONS 71000150002343 126,185.00 12/1/2022 V-000335ICCTA 71000150002344 1,200.00 12/8/2022 V-000166CU HARDWARE COMPANY 71000150002345 42.80 12/8/2022 V-000033ROGARDS 71000150002346 99.60 12/8/2022 V-000576SPHERION STAFFING LLC 71000150002347 4,634.05 12/8/2022 V-000576CORESTREAM 71000150002348 12,542.83 12/8/2022 V-000577-PAYFLEX SYSTEMS USA, II 71000150002349 470.83 12/8/2022 V-000577-PAYFLEX SYSTEMS USA, II 71000150002350 106.88 12/8/2022 V-000516MEKETA INVESTMENT GRC 71000150002351 162,479.16 12/8/2022 V-000368LEXISNEXIS RISK SOLUTI 71000150002352 150.00 12/8/2022 V-000123QUICKSILVER MAILING SE 71000150002353 3,102.98 12/8/2022 V-000499BARBER & DEATLEY, INC 71000150002354 234,630.00 12/8/2022 V-000499BARBER & DEATLEY,				
12/1/2022 V-000664ANNA DEMPSEY 71000150002342 121.00 12/1/2022 V-000572LINEA SOLUTIONS 71000150002343 126,185.00 12/1/2022 V-000335ICCTA 71000150002344 1,200.00 12/8/2022 V-000166CU HARDWARE COMPANY 71000150002345 42.80 12/8/2022 V-000033ROGARDS 71000150002346 99.60 12/8/2022 V-000276SPHERION STAFFING LLC 71000150002347 4,634.05 12/8/2022 V-000576CORESTREAM 71000150002348 12,542.83 12/8/2022 V-000577PAYFLEX SYSTEMS USA, II 71000150002349 470.83 12/8/2022 V-000297PROPIO LANGUAGE SERVI 71000150002350 106.88 12/8/2022 V-00016MEKETA INVESTMENT GRC 71000150002351 162,479.16 12/8/2022 V-000368LEXISNEXIS RISK SOLUTI 71000150002352 150.00 12/8/2022 V-000499BARBER & DEATLEY, INC 71000150002353 3,102.98 12/8/2022 V-000098CINDY GONES 71000150002355 1,150.00 12/8/2022 V-000437ITECH SOLUTIONS GROUF 71000150002357 2,501.50 12/8/2022 V-00047UNIVERSITY PROFESSION 71000150002358 79				
12/1/2022 V-000572LINEA SOLUTIONS 71000150002343 126,185.00 12/1/2022 V-000335ICCTA 71000150002344 1,200.00 12/8/2022 V-000166CU HARDWARE COMPANY 71000150002345 42.80 12/8/2022 V-000033ROGARDS 71000150002346 99.60 12/8/2022 V-000576SPHERION STAFFING LLC 71000150002347 4,634.05 12/8/2022 V-000576CORESTREAM 71000150002348 12,542.83 12/8/2022 V-000576CORESTREAM 71000150002349 470.83 12/8/2022 V-000577PAYFLEX SYSTEMS USA, II 71000150002350 106.88 12/8/2022 V-000297PROPIO LANGUAGE SERVI 71000150002351 162,479.16 12/8/2022 V-000516MEKETA INVESTMENT GRC 71000150002351 162,479.16 12/8/2022 V-000123QUICKSILVER MAILING SE 71000150002352 150.00 12/8/2022 V-000123QUICKSILVER MAILING SE 71000150002353 3,102.98 12/8/2022 V-0000499BARBER & DEATLEY, INC 71000150002354 234,630.00 12/8/2022 V-0000499BARBER & DEATLEY, INC 71000150002355 1,150.00 12/8/2022 V-000437ITTECH SOLUTIONS GROUF 71000150002356 <td< td=""><td></td><td></td><td></td><td></td></td<>				
12/1/2022 V-000335-ICCTA 71000150002344 1,200.00 12/8/2022 V-000166CU HARDWARE COMPANY 71000150002345 42.80 12/8/2022 V-000033ROGARDS 71000150002346 99.60 12/8/2022 V-000276SPHERION STAFFING LLC 71000150002347 4,634.05 12/8/2022 V-000576CORESTREAM 71000150002348 12,542.83 12/8/2022 V-000577PAYFLEX SYSTEMS USA, II 71000150002359 470.83 12/8/2022 V-000577PAYFLEX SYSTEMS USA, II 71000150002350 106.88 12/8/2022 V-000516MEKETA INVESTMENT GRC 71000150002351 162,479.16 12/8/2022 V-000368LEXISNEXIS RISK SOLUTI 71000150002352 150.00 12/8/2022 V-000123QUICKSILVER MAILING SE 71000150002353 3,102.98 12/8/2022 V-000499BARBER & DEATLEY, INC 71000150002354 234,630.00 12/8/2022 V-000098CINDY GONES 71000150002355 1,150.00 12/8/2022 V-000437ITECH SOLUTIONS GROUF 71000150002356 199.95 12/8/2022 V-000447UNIVERSITY PROFESSION 71000150002356 709.00 12/8/2022 V-000046UNIVERSITY PROFESSION 71000150002361 150,000.00				
12/8/2022 V-000166CU HARDWARE COMPANY 71000150002345 42.80 12/8/2022 V-000033ROGARDS 71000150002346 99.60 12/8/2022 V-000276SPHERION STAFFING LLC 71000150002347 4,634.05 12/8/2022 V-000576CORESTREAM 71000150002348 12,542.83 12/8/2022 V-000577PAYFLEX SYSTEMS USA, II 71000150002349 470.83 12/8/2022 V-000297PROPIO LANGUAGE SERVI 71000150002350 106.88 12/8/2022 V-000516MEKETA INVESTMENT GRC 71000150002355 162,479.16 12/8/2022 V-000368LEXISNEXIS RISK SOLUTI 71000150002352 150.00 12/8/2022 V-000123QUICKSILVER MAILING SE 71000150002353 3,102.98 12/8/2022 V-000499BARBER & DEATLEY, INC 71000150002354 234,630.00 12/8/2022 V-0000499BARBER & DEATLEY, INC 71000150002355 1,150.00 12/8/2022 V-000098CINDY GONES 71000150002355 1,150.00 12/8/2022 V-00098CINDY GONES 71000150002356 199.95 12/8/2022 V-000437ITECH SOLUTIONS GROUF 71000150002357 2,501.50 12/8/2022 V-000447UNIVERSITY PROFESSION 71000150002358 709.00 <tr< td=""><td></td><td></td><td></td><td></td></tr<>				
12/8/2022 V-000033ROGARDS 71000150002346 99.60 12/8/2022 V-000276SPHERION STAFFING LLC 71000150002347 4,634.05 12/8/2022 V-000576CORESTREAM 71000150002348 12,542.83 12/8/2022 V-000577PAYFLEX SYSTEMS USA, II 71000150002349 470.83 12/8/2022 V-000297PROPIO LANGUAGE SERVI 71000150002350 106.88 12/8/2022 V-000516MEKETA INVESTMENT GRC 71000150002351 162,479.16 12/8/2022 V-000368LEXISNEXIS RISK SOLUTI: 71000150002352 150.00 12/8/2022 V-000123QUICKSILVER MAILING SE 71000150002353 3,102.98 12/8/2022 V-000499BARBER & DEATLEY, INC 71000150002354 234,630.00 12/8/2022 V-000499BARBER & DEATLEY, INC 71000150002355 1,150.00 12/8/2022 V-000098CINDY GONES 71000150002355 1,150.00 12/8/2022 V-000437ITECH SOLUTIONS GROUF 71000150002357 2,501.50 12/8/2022 V-000447UNIVERSITY PROFESSION 71000150002358 709.00 12/8/2022 V-000586PLANTS ETC 71000150002359 146.22 12/8/2022 V-000682VITECH 71000150002360 448.00 12/8/2022				
12/8/2022 V-000276SPHERION STAFFING LLC 71000150002347 4,634.05 12/8/2022 V-000576CORESTREAM 71000150002348 12,542.83 12/8/2022 V-000577PAYFLEX SYSTEMS USA, II 71000150002349 470.83 12/8/2022 V-000297PROPIO LANGUAGE SERVI 71000150002350 106.88 12/8/2022 V-000516MEKETA INVESTMENT GRC 71000150002351 162,479.16 12/8/2022 V-000368LEXISNEXIS RISK SOLUTI 71000150002352 150.00 12/8/2022 V-000123QUICKSILVER MAILING SE 71000150002353 3,102.98 12/8/2022 V-000499BARBER & DEATLEY, INC 71000150002354 234,630.00 12/8/2022 V-000005TOMASINE ROMANO 71000150002355 1,150.00 12/8/2022 V-000098CINDY GONES 71000150002355 199.95 12/8/2022 V-000437ITECH SOLUTIONS GROUF 71000150002357 2,501.50 12/8/2022 V-000447UNIVERSITY PROFESSION 71000150002358 709.00 12/8/2022 V-000586PLANTS ETC 71000150002359 146.22 12/8/2022 V-000682VITECH 71000150002360 448.00 12/8/2022 V-000024SEA RETIREES 71000150002361 150,000.00 12/8/2022 V-000047MEETINGZONE, INC 710				
12/8/2022 V-000576CORESTREAM 71000150002348 12,542.83 12/8/2022 V-000577PAYFLEX SYSTEMS USA, II 71000150002349 470.83 12/8/2022 V-000297PROPIO LANGUAGE SERVI 71000150002350 106.88 12/8/2022 V-000516MEKETA INVESTMENT GRC 71000150002351 162,479.16 12/8/2022 V-000368LEXISNEXIS RISK SOLUTI 71000150002352 150.00 12/8/2022 V-000123QUICKSILVER MAILING SE 71000150002353 3,102.98 12/8/2022 V-000499BARBER & DEATLEY, INC 71000150002354 234,630.00 12/8/2022 V-0000095TOMASINE ROMANO 71000150002355 1,150.00 12/8/2022 V-000098CINDY GONES 71000150002355 199.95 12/8/2022 V-000437ITECH SOLUTIONS GROUF 71000150002357 2,501.50 12/8/2022 V-000437ITECH SOLUTIONS GROUF 71000150002358 709.00 12/8/2022 V-000247UNIVERSITY PROFESSION 71000150002358 709.00 12/8/2022 V-000246PLANTS ETC 71000150002359 146.22 12/8/2022 V-000682VITECH 71000150002360 448.00 12/8/2022 V-000048VITECH 71000150002361 150,000.00 12/8/2022 V-000047MEETINGZONE, INC 71000150002363 253,377.33		V-000276SPHERION STAFFING LLC	71000150002347	
12/8/2022 V-000577PAYFLEX SYSTEMS USA, II 71000150002349 470.83 12/8/2022 V-000297PROPIO LANGUAGE SERVI 71000150002350 106.88 12/8/2022 V-000516MEKETA INVESTMENT GRC 71000150002351 162,479.16 12/8/2022 V-000368LEXISNEXIS RISK SOLUTI 71000150002352 150.00 12/8/2022 V-000123QUICKSILVER MAILING SE 71000150002353 3,102.98 12/8/2022 V-000499BARBER & DEATLEY, INC 71000150002354 234,630.00 12/8/2022 V-000005TOMASINE ROMANO 71000150002355 1,150.00 12/8/2022 V-000098CINDY GONES 71000150002356 199.95 12/8/2022 V-000447INIVERSITY PROFESSION 71000150002357 2,501.50 12/8/2022 V-000247UNIVERSITY PROFESSION 71000150002358 709.00 12/8/2022 V-000586PLANTS ETC 71000150002359 146.22 12/8/2022 V-000246UNIVERSITY PROFESSION 71000150002360 448.00 12/8/2022 V-000682VITECH 71000150002361 150,000.00 12/8/2022 V-0000477MEETINGZONE, INC 71000150002363 253,377.33 12/8/2022 V-000477MEETINGZONE, INC 71000150002365 1,042.87 12/8/2022 V-000240PRUDENTIAL GROUP INSU 71000150002366 2,050.11 <tr< td=""><td></td><td></td><td></td><td></td></tr<>				
12/8/2022 V-000297PROPIO LANGUAGE SERVI 71000150002350 106.88 12/8/2022 V-000516MEKETA INVESTMENT GRC 71000150002351 162,479.16 12/8/2022 V-000368LEXISNEXIS RISK SOLUTI 71000150002352 150.00 12/8/2022 V-000123QUICKSILVER MAILING SE 71000150002353 3,102.98 12/8/2022 V-000499BARBER & DEATLEY, INC 71000150002354 234,630.00 12/8/2022 V-000005TOMASINE ROMANO 71000150002355 1,150.00 12/8/2022 V-00098CINDY GONES 71000150002356 199.95 12/8/2022 V-000437ITECH SOLUTIONS GROUF 71000150002357 2,501.50 12/8/2022 V-000247UNIVERSITY PROFESSION 71000150002358 709.00 12/8/2022 V-000586PLANTS ETC 71000150002359 146.22 12/8/2022 V-000682VITECH 71000150002360 448.00 12/8/2022 V-000682VITECH 71000150002361 150,000.00 12/8/2022 V-000047MEETINGZONE, INC 71000150002363 253,377.33 12/8/2022 V-000477MEETINGZONE, INC 71000150002364 653.00 12/8/2022 V-000287CONSOLIDATED COMMUN 71000150002365 1,042.87 12/8/2022 V-000331SHANE WILLOUGHBY 71000150002366 2,050.11 12/8/2022		V-000577PAYFLEX SYSTEMS USA, II	71000150002349	
12/8/2022 V-000516MEKETA INVESTMENT GRC 71000150002351 162,479.16 12/8/2022 V-000368LEXISNEXIS RISK SOLUTI 71000150002352 150.00 12/8/2022 V-000123QUICKSILVER MAILING SE 71000150002353 3,102.98 12/8/2022 V-000499BARBER & DEATLEY, INC 71000150002354 234,630.00 12/8/2022 V-000005TOMASINE ROMANO 71000150002355 1,150.00 12/8/2022 V-000098CINDY GONES 71000150002356 199.95 12/8/2022 V-000437ITECH SOLUTIONS GROUF 71000150002357 2,501.50 12/8/2022 V-000247UNIVERSITY PROFESSION 71000150002358 709.00 12/8/2022 V-000586PLANTS ETC 71000150002359 146.22 12/8/2022 V-000246UNIVERSITY PROFESSION 71000150002360 448.00 12/8/2022 V-000682VITECH 71000150002361 150,000.00 12/8/2022 V-000020ISEA RETIREES 71000150002362 3,831.50 12/8/2022 V-000477MEETINGZONE, INC 71000150002363 253,377.33 12/8/2022 V-000287CONSOLIDATED COMMUN 71000150002365 1,042.87 12/8/2022 V-000331SHANE WILLOUGHBY 71000150002367 165.38 12/15/2022 V-000468COLLIN VAN METER 71000150002368 231.63				106.88
12/8/2022V-000368LEXISNEXIS RISK SOLUTI 71000150002352150.0012/8/2022V-000123QUICKSILVER MAILING SE 710001500023533,102.9812/8/2022V-000499BARBER & DEATLEY, INC 71000150002354234,630.0012/8/2022V-000005TOMASINE ROMANO 710001500023551,150.0012/8/2022V-000098CINDY GONES 71000150002356199.9512/8/2022V-000437ITECH SOLUTIONS GROUF 710001500023572,501.5012/8/2022V-000247UNIVERSITY PROFESSION 71000150002358709.0012/8/2022V-000586PLANTS ETC 71000150002359146.2212/8/2022V-000246UNIVERSITY PROFESSION 71000150002360448.0012/8/2022V-000682VITECH 71000150002361150,000.0012/8/2022V-000020ISEA RETIREES 710001500023623,831.5012/8/2022V-0000477MEETINGZONE, INC 71000150002363253,377.3312/8/2022V-000287CONSOLIDATED COMMUN 710001500023651,042.8712/8/2022V-000240PRUDENTIAL GROUP INSU 710001500023662,050.1112/8/2022V-000331SHANE WILLOUGHBY 71000150002367165.3812/15/2022V-000468COLLIN VAN METER 71000150002368231.63				162,479.16
12/8/2022V-000499BARBER & DEATLEY, INC71000150002354234,630.0012/8/2022V-000005TOMASINE ROMANO710001500023551,150.0012/8/2022V-000098CINDY GONES71000150002356199.9512/8/2022V-000437ITECH SOLUTIONS GROUF 710001500023572,501.5012/8/2022V-000247UNIVERSITY PROFESSION 71000150002358709.0012/8/2022V-000586PLANTS ETC71000150002359146.2212/8/2022V-000246UNIVERSITY PROFESSION 71000150002360448.0012/8/2022V-000682VITECH71000150002361150,000.0012/8/2022V-000020ISEA RETIREES710001500023623,831.5012/8/2022V-000014CITY COLLEGES OF CHICA 71000150002363253,377.3312/8/2022V-000477MEETINGZONE, INC71000150002364653.0012/8/2022V-000287CONSOLIDATED COMMUN 710001500023651,042.8712/8/2022V-000240PRUDENTIAL GROUP INSU 710001500023662,050.1112/8/2022V-000331SHANE WILLOUGHBY71000150002367165.3812/15/2022V-000468COLLIN VAN METER71000150002368231.63		V-000368LEXISNEXIS RISK SOLUTI	71000150002352	
12/8/2022V-000005TOMASINE ROMANO710001500023551,150.0012/8/2022V-000098CINDY GONES71000150002356199.9512/8/2022V-000437ITECH SOLUTIONS GROUF 710001500023572,501.5012/8/2022V-000247UNIVERSITY PROFESSION 71000150002358709.0012/8/2022V-000586PLANTS ETC71000150002359146.2212/8/2022V-000246UNIVERSITY PROFESSION 71000150002360448.0012/8/2022V-000682VITECH71000150002361150,000.0012/8/2022V-000020ISEA RETIREES710001500023623,831.5012/8/2022V-000014CITY COLLEGES OF CHICA 71000150002363253,377.3312/8/2022V-000477MEETINGZONE, INC71000150002364653.0012/8/2022V-000287CONSOLIDATED COMMUN 710001500023651,042.8712/8/2022V-000240PRUDENTIAL GROUP INSU 710001500023662,050.1112/8/2022V-000331SHANE WILLOUGHBY71000150002367165.3812/15/2022V-000468COLLIN VAN METER71000150002368231.63	12/8/2022	V-000123QUICKSILVER MAILING SE	71000150002353	3,102.98
12/8/2022 V-000098CINDY GONES 71000150002356 199.95 12/8/2022 V-000437ITECH SOLUTIONS GROUF 71000150002357 2,501.50 12/8/2022 V-000247UNIVERSITY PROFESSION 71000150002358 709.00 12/8/2022 V-000586PLANTS ETC 71000150002359 146.22 12/8/2022 V-000246UNIVERSITY PROFESSION 71000150002360 448.00 12/8/2022 V-000682VITECH 71000150002361 150,000.00 12/8/2022 V-000020ISEA RETIREES 71000150002362 3,831.50 12/8/2022 V-000014CITY COLLEGES OF CHICA 71000150002363 253,377.33 12/8/2022 V-000477MEETINGZONE, INC 71000150002364 653.00 12/8/2022 V-000287CONSOLIDATED COMMUN 71000150002365 1,042.87 12/8/2022 V-000240PRUDENTIAL GROUP INSU 71000150002366 2,050.11 12/8/2022 V-000331SHANE WILLOUGHBY 71000150002367 165.38 12/15/2022 V-000468COLLIN VAN METER 71000150002368 231.63	12/8/2022	V-000499BARBER & DEATLEY, INC	71000150002354	234,630.00
12/8/2022 V-000437ITECH SOLUTIONS GROUF 71000150002357 2,501.50 12/8/2022 V-000247UNIVERSITY PROFESSION 71000150002358 709.00 12/8/2022 V-000586PLANTS ETC 71000150002359 146.22 12/8/2022 V-000246UNIVERSITY PROFESSION 71000150002360 448.00 12/8/2022 V-000682VITECH 71000150002361 150,000.00 12/8/2022 V-000020ISEA RETIREES 71000150002362 3,831.50 12/8/2022 V-000014CITY COLLEGES OF CHICA 71000150002363 253,377.33 12/8/2022 V-000477MEETINGZONE, INC 71000150002364 653.00 12/8/2022 V-000287CONSOLIDATED COMMUNI 71000150002365 1,042.87 12/8/2022 V-000240PRUDENTIAL GROUP INSU 71000150002366 2,050.11 12/8/2022 V-000331SHANE WILLOUGHBY 71000150002367 165.38 12/15/2022 V-000468COLLIN VAN METER 71000150002368 231.63	12/8/2022	V-000005TOMASINE ROMANO	71000150002355	1,150.00
12/8/2022 V-000247UNIVERSITY PROFESSION 71000150002358 709.00 12/8/2022 V-000586PLANTS ETC 71000150002359 146.22 12/8/2022 V-000246UNIVERSITY PROFESSION 71000150002360 448.00 12/8/2022 V-000682VITECH 71000150002361 150,000.00 12/8/2022 V-000020ISEA RETIREES 71000150002362 3,831.50 12/8/2022 V-000014CITY COLLEGES OF CHICA 71000150002363 253,377.33 12/8/2022 V-000477MEETINGZONE, INC 71000150002364 653.00 12/8/2022 V-000287CONSOLIDATED COMMUN 71000150002365 1,042.87 12/8/2022 V-000240PRUDENTIAL GROUP INSU 71000150002366 2,050.11 12/8/2022 V-000331SHANE WILLOUGHBY 71000150002367 165.38 12/15/2022 V-000468COLLIN VAN METER 71000150002368 231.63	12/8/2022	V-000098CINDY GONES	71000150002356	199.95
12/8/2022 V-000586PLANTS ETC 71000150002359 146.22 12/8/2022 V-000246UNIVERSITY PROFESSION 71000150002360 448.00 12/8/2022 V-000682VITECH 71000150002361 150,000.00 12/8/2022 V-000020ISEA RETIREES 71000150002362 3,831.50 12/8/2022 V-000014CITY COLLEGES OF CHICA 71000150002363 253,377.33 12/8/2022 V-000477MEETINGZONE, INC 71000150002364 653.00 12/8/2022 V-000287CONSOLIDATED COMMUN 71000150002365 1,042.87 12/8/2022 V-000240PRUDENTIAL GROUP INSU 71000150002366 2,050.11 12/8/2022 V-000331SHANE WILLOUGHBY 71000150002367 165.38 12/15/2022 V-000468COLLIN VAN METER 71000150002368 231.63	12/8/2022	V-000437ITECH SOLUTIONS GROUP	71000150002357	2,501.50
12/8/2022 V-000246UNIVERSITY PROFESSION 71000150002360 448.00 12/8/2022 V-000682VITECH 71000150002361 150,000.00 12/8/2022 V-000020ISEA RETIREES 71000150002362 3,831.50 12/8/2022 V-000014CITY COLLEGES OF CHICA 71000150002363 253,377.33 12/8/2022 V-000477MEETINGZONE, INC 71000150002364 653.00 12/8/2022 V-000287CONSOLIDATED COMMUN 71000150002365 1,042.87 12/8/2022 V-000240PRUDENTIAL GROUP INSU 71000150002366 2,050.11 12/8/2022 V-000331SHANE WILLOUGHBY 71000150002367 165.38 12/15/2022 V-000468COLLIN VAN METER 71000150002368 231.63	12/8/2022	V-000247UNIVERSITY PROFESSION	71000150002358	709.00
12/8/2022 V-000682VITECH 71000150002361 150,000.00 12/8/2022 V-000020ISEA RETIREES 71000150002362 3,831.50 12/8/2022 V-000014CITY COLLEGES OF CHICA 71000150002363 253,377.33 12/8/2022 V-000477MEETINGZONE, INC 71000150002364 653.00 12/8/2022 V-000287CONSOLIDATED COMMUN 71000150002365 1,042.87 12/8/2022 V-000240PRUDENTIAL GROUP INSU 71000150002366 2,050.11 12/8/2022 V-000331SHANE WILLOUGHBY 71000150002367 165.38 12/15/2022 V-000468COLLIN VAN METER 71000150002368 231.63	12/8/2022	V-000586PLANTS ETC	71000150002359	146.22
12/8/2022 V-000020ISEA RETIREES 71000150002362 3,831.50 12/8/2022 V-000014CITY COLLEGES OF CHICA 71000150002363 253,377.33 12/8/2022 V-000477MEETINGZONE, INC 71000150002364 653.00 12/8/2022 V-000287CONSOLIDATED COMMUNI 71000150002365 1,042.87 12/8/2022 V-000240PRUDENTIAL GROUP INSU 71000150002366 2,050.11 12/8/2022 V-000331SHANE WILLOUGHBY 71000150002367 165.38 12/15/2022 V-000468COLLIN VAN METER 71000150002368 231.63	12/8/2022	V-000246UNIVERSITY PROFESSION	71000150002360	448.00
12/8/2022 V-000014CITY COLLEGES OF CHICA 71000150002363 253,377.33 12/8/2022 V-000477MEETINGZONE, INC 71000150002364 653.00 12/8/2022 V-000287CONSOLIDATED COMMUNI 71000150002365 1,042.87 12/8/2022 V-000240PRUDENTIAL GROUP INSU 71000150002366 2,050.11 12/8/2022 V-000331SHANE WILLOUGHBY 71000150002367 165.38 12/15/2022 V-000468COLLIN VAN METER 71000150002368 231.63	12/8/2022	V-000682VITECH	71000150002361	150,000.00
12/8/2022 V-000477MEETINGZONE, INC 71000150002364 653.00 12/8/2022 V-000287CONSOLIDATED COMMUN 71000150002365 1,042.87 12/8/2022 V-000240PRUDENTIAL GROUP INSU 71000150002366 2,050.11 12/8/2022 V-000331SHANE WILLOUGHBY 71000150002367 165.38 12/15/2022 V-000468COLLIN VAN METER 71000150002368 231.63	12/8/2022	V-000020ISEA RETIREES	71000150002362	
12/8/2022 V-000287CONSOLIDATED COMMUN 71000150002365 1,042.87 12/8/2022 V-000240PRUDENTIAL GROUP INSU 71000150002366 2,050.11 12/8/2022 V-000331SHANE WILLOUGHBY 71000150002367 165.38 12/15/2022 V-000468COLLIN VAN METER 71000150002368 231.63	12/8/2022	V-000014CITY COLLEGES OF CHICA	71000150002363	253,377.33
12/8/2022 V-000240PRUDENTIAL GROUP INSU 71000150002366 2,050.11 12/8/2022 V-000331SHANE WILLOUGHBY 71000150002367 165.38 12/15/2022 V-000468COLLIN VAN METER 71000150002368 231.63	12/8/2022	V-000477MEETINGZONE, INC	71000150002364	653.00
12/8/2022 V-000331SHANE WILLOUGHBY 71000150002367 165.38 12/15/2022 V-000468COLLIN VAN METER 71000150002368 231.63	12/8/2022	V-000287CONSOLIDATED COMMUN	71000150002365	1,042.87
12/15/2022 V-000468COLLIN VAN METER 71000150002368 231.63	12/8/2022	V-000240PRUDENTIAL GROUP INSU	71000150002366	2,050.11
	12/8/2022	V-000331SHANE WILLOUGHBY	71000150002367	165.38
12/15/2022 V-000428ICE MILLER LLP 71000150002369 4,689.50	12/15/2022	V-000468COLLIN VAN METER	71000150002368	231.63
	12/15/2022	V-000428ICE MILLER LLP	71000150002369	4,689.50

12/29/2022	V-000431ELLEN HUNG	71000150002426	301.75 9.914.957.66
12/29/2022	V-000366STEVEN ROCK	71000150002425	133.44
12/29/2022	V-000900NICHOLE HEMMING	71000150002424	849.33
12/29/2022	V-000137WELLINGTON MANAGEMEN		694,037.24
12/29/2022	V-000010DOUG TAYLOR	71000150002422	1,364.02
12/29/2022	V-000232ANTONIO A VASQUEZ	71000150002421	69.64
12/29/2022	V-000294RICHARD FIGUEROA	71000150002420	1,012.75
12/29/2022	V-000397KELLY VALLE	71000150002419	3,831.97
12/29/2022	V-000033ROGARDS	71000150002418	475.90
12/29/2022	V-000063DOUGLAS WESLEY	71000150002417	841.14
12/29/2022	V-000919THOMPSON ELECTRONICS	71000150002416	38,892.70
12/29/2022	V-000405PENSIONS & INVESTMENT		2,716.00
12/29/2022	V-000814AMERICAN PEST CONTROL	71000150002414	150.00
12/29/2022	V-000428ICE MILLER LLP	71000150002413	760.50
12/29/2022	V-000549MORGAN, LEWIS & BOCKI	71000150002412	20,940.00
12/29/2022	V-000031BLACKROCK INSTITUTION	71000150002411	52,861.12
12/21/2022	V-000371BIANCA GREEN	71000150002410	382.64
12/21/2022	V-000547CHELSEA MCCARTY	71000150002409	41.00
12/21/2022	V-000525JACQUELINE HOHN	71000150002408	696.77
12/21/2022	V-000508JAMIE-CLARE FLAHERTY	71000150002407	86.54
12/21/2022	V-000431ELLEN HUNG	71000150002406	502.69
12/21/2022	V-000427ANNETTE ACKERMAN	71000150002405	41.00
12/21/2022	V-000333ZOHO CORPORATION	71000150002404	169.00
12/21/2022	V-000160MITCHELL VOGEL	71000150002403	96.00
12/21/2022	V-000283NORTHERN ILLINOIS UNI\		1,144.70
12/21/2022	V-000331SHANE WILLOUGHBY	71000150002401	247.32
12/21/2022	V-000279KELLY CARSON	71000150002400	633.39
12/21/2022	V-000468COLLIN VAN METER	71000150002399	456.01
12/21/2022	V-000576CORESTREAM	71000150002398	58.79
12/21/2022	V-000047MICHAELS CATERING	71000150002397	96.00
12/21/2022	V-000577PAYFLEX SYSTEMS USA, II		470.83
12/21/2022	V-000079OFFICE DEPOT	71000150002395	465.33
12/21/2022	V-000034LEVI RAY & SHOUP INC	71000150002394	26,297.50
12/21/2022	V-000239CARAHSOFT TECHNOLOGY		7,912.06
12/21/2022	V-000295SOFTWARE HARDWARE IN		477.00
12/21/2022	V-000224WINDSTREAM	71000150002391	76.35
12/21/2022	V-000287CONSOLIDATED COMMUNI		7,379.49
12/21/2022	V-000444CONFIDENTIAL ON-SITE P		234.24
12/21/2022			4,237.50
12/21/2022	V-000565OTTOSEN DINOLFO V-000238MRC INFORMATION TECHN	71000150002387	1,275.00
12/21/2022	V-000102CDW GOVERNMENT, INC		17,500.00
12/21/2022	V-000428ICE MILLER LLP	71000150002385	3,616.00
12/19/2022	V-000920MESIROW INSURANCE SEI		1,010.00
12/15/2022	V-000643UBS GLOBAL ASSET MANA		8,969.00
12/15/2022	V-000054GABRIEL, ROEDER, SMITH		31,043.33
12/15/2022	V-000034LEVI RAY & SHOUP INC		34,871.20
	V-000265SIRIUS COMPUTER SOLUT	71000150002380	
12/15/2022 12/15/2022	V-000915FORTRA, LLC		6,124.96 20,992.95
		71000150002378	
12/15/2022	V-000918ALEX DEAL V-000276SPHERION STAFFING LLC		4,960.68
12/15/2022	V-000200THOMSON WEST V-000918ALEX DEAL	71000150002376	790.36
12/15/2022	V-000200THOMSON WEST	71000150002375	1,439.80
12/15/2022 12/15/2022	V-00008CDS OFFICE TECHNOLOGI		31,493.00 23,047.38
12/15/2022	V-000118NASRA V-000660MANAGED BUSINESS SOLI	71000150002373	4,750.00
12/15/2022		71000150002372	9,525.00
12/15/2022	V-000549MORGAN, LEWIS & BOCKI V-000551FOLEY & LARDNER LLP		
12/15/2022	V-000301FEATHERSTUN, GAUMER, V-000549MORGAN, LEWIS & BOCKI		5,162.00 33,202.50
12/15/2022	V 000301 FEATHERSTUN CAUMER	71000150002270	F 162.00

Total for 1MAIN 9,914,957.66

Bank	Date	Vendor	Documer	Amount				
2DISB - The Northern T Account No: 030183372								
	10/6/2022	V-000559CHASE CARD SERVICES		2,530.29				
	11/3/2022	V-000559CHASE CARD SERVICES		2,819.45				
	12/8/2022	V-000559CHASE CARD SERVICES		1,906.72				
Total for 2DISB				7,256.46				



State Universities Retirement System of Illinois Expense Certification

January 31, 2023

To: SURS Board of Trustees

This monthly invoice voucher certification is specifically incorporated into and made part of the invoice voucher summaries listed below, the same as if certified at the time the vouchers were paid. The signing of this certification constitutes a signing and certification of all and each voucher.

We certify the goods, services, expenses, benefits or payroll specified on this voucher were for the use of the State Universities Retirement System and that the expenditure for such goods or services were authorized by the Board and lawfully incurred.

Date	Amount	Check Numbers or EFT	Expense Type
October 4 – 31, 2022	\$17,381,557.47	1637994 – 1639250,	Daily Benefits
·		EFT	
October 7, 2022	\$347,140.06	EFT	Staff Payroll
October 21, 2022	\$345,775.45	EFT	Staff Payroll
October $1 - 31, 2022$	\$7,702,371.94	71890 – 71966,	Administrative
		EFT	Expenses
	<u></u>	ACH	
October 1, 2022	\$1,240,226.05	EFT	Excess Benefit
ĺ			Arrangement
October 1, 2022	\$1,366,622.30	1637001 – 1637882	Monthly Benefits
September 30, 2022	\$1,280,833.52	EFT_	Monthly Benefits
October 1, 2022	\$204,749,033.25	EFT	Monthly Benefits
Total	\$234,413,560.04		
	•		

Executive Director/Secretary Date

Chief Financial Officer

0 333



State Universities Retirement System of Illinois Expense Certification

January 31, 2023

To: SURS Board of Trustees

This monthly invoice voucher certification is specifically incorporated into and made part of the invoice voucher summaries listed below, the same as if certified at the time the vouchers were paid. The signing of this certification constitutes a signing and certification of all and each voucher.

We certify the goods, services, expenses, benefits or payroll specified on this voucher were for the use of the State Universities Retirement System and that the expenditure for such goods or services were authorized by the Board and lawfully incurred.

Date	Amount	Check Numbers or EFT	Expense Type
November 2 – 30, 2022	\$13,394,290.32	1639251 – 1639316,	Daily Benefits
		EFT	
November 4, 2022	\$342,045.06_	EFT	Staff Payroll
November 18, 2022	\$340,752.50	EFT	Staff Payroll
November 1 – 30, 2022	\$7,204,131.91	71967 – 72018,	Administrative
		EFT	Expenses
		ACH	
November 1, 2022	\$1,446,919.52	EFT	Excess Benefit
			Arrangement
November 1, 2022	\$1,370,459.28	1638241 – 1639125	Monthly Benefits
October 31, 2022	\$1,296,261.90	EFT	Monthly Benefits
November 1, 2022	\$204,882,806.45	EFT	Monthly Benefits
Total	\$230,277,666.94		

Executive Director/Secretary Date

Chief Financial Officer

Date



State Universities Retirement System of Illinois Expense Certification

January 31, 2023

To: SURS Board of Trustees

This monthly invoice voucher certification is specifically incorporated into and made part of the invoice voucher summaries listed below, the same as if certified at the time the vouchers were paid. The signing of this certification constitutes a signing and certification of all and each voucher.

We certify the goods, services, expenses, benefits or payroll specified on this voucher were for the use of the State Universities Retirement System and that the expenditure for such goods or services were authorized by the Board and lawfully incurred.

Date	Date Amount		Expense Type	
December 6 – 30, 2022	\$13,988,289.64	1640436 – 1640504,	Daily Benefits	
booms of a so, a sa	, ,	EFT		
December 2, 2022	\$343,649.68	EFT	Staff Payroll	
December 16, 2022	\$346,076.30	EFT	Staff Payroll	
December 30, 2022	\$384,888.14	EFT	Staff Payroll	
December 1 – 31, 2022	\$6,196,945.61	72019 – 72088,	Administrative	
D000m30x	. , ,	EFT	Expenses	
		ACH	<u> </u>	
December 1, 2022	\$1,465,763.22	EFT	Excess Benefit	
pecenisor 1, 2022	, ,		Arrangement	
December 1, 2022	\$1,356,931.58	1639435 - 1640304	Monthly Benefits	
November 30, 2022	\$1,323,611.00	EFT	Monthly Benefits	
December 1, 2022	\$204,877,831.55	EFT	Monthly Benefits	
Total	\$230,283,986.72			
× 7 4000	, , , , , , , , , , , , , , , , , , , ,			

Executive Director/Secretary Date

Chief Financial Officer

Date



To: SURS Board of Trustees

From: Jennifer Bartell, Senior Claims Manager & Stacy Smith, Senior Education Manager

Date: March 1, 2023

Re: Member Service Report FY23 to date

Buyout Update

Buyouts were made available to members on June 10, 2019. Applications received and buyout totals as of January 31, 2023, are shown below.

	Applications Received	Final Offers Sent	Final Offers Accepted (Buyouts Elected)	Final Offers Declined	Total \$ Amt of Buyouts Elected	Average Buyout Amount
Regular Retirement	9,978	n/a	n/a	n/a	n/a	n/a
Tier 1 AAI Buyout	381	255	163	138	\$15,221,351.78	\$93,382.53
Vested, Inactive Buyout	139	112	78	31	\$22,923,898.91	\$293,896.14
Totals	10,498	367	241	169	\$38,145,250.69	\$158,279.05

Of note, vested SURS Portable members have an additional option for a total lump sum payout that includes their contributions, interest and a dollar-for-dollar state match. This option has been available since 1998 as part of the Portable plan provisions. Though the Portable distributions do not include health insurance like the VIB and AAI buyout options, for some members the payout amount is higher.

Since June 2019, \$141,160,534.63 has been paid in lump sum distributions to 1,050 vested Portable members.

Defined Benefit Claims

Fiscal year 2023 to date, SURS staff have processed 5,179 total claims including lump-sum refunds, buyouts, retirements, disabilities, death, and survivor benefits. Of 2,125 retirements finalized, 38% were highest under Money Purchase, 56% General Formula and 6% other. The average age at retirement is 63 and the average length of service is 21.00 years. The average monthly annuity on the date of retirement is \$2,750.

Approximately 12% of the finalized retirement claims included a refund of excess contributions and 21% included a refund of survivor contributions. Since July, the lump-sum payouts for these refunds and portable lump-sum retirements totaled over \$46 million.

Approximately 19% of finalized retirement claims generated an employer 6% bill.

Member Education & Satisfaction

Fiscal year 2023 to date, SURS representatives have conducted 2910 individual appointments and provided an additional 610 written estimates. They have conducted 14 webinars, one virtual seminar, and three virtual benefit fairs. Call Center representatives handled approximately 57,000 incoming callers and responded to approximately 3,800 member emails. SURS Employer Services conducted 13 virtual employer training sessions and responded to approximately 2,100 employer emails and calls. Employer Services is also preparing for two virtual seminars that will be held in the next two weeks.

One-hundred percent of members who received counseling, a random sample of 5% of callers and twenty-five percent of lobby guests receive member satisfaction surveys. Member satisfactions is as follows:

Member Satisfaction Rating	Target	FY23
Counseling	90%	98%
Call Center	90%	92%
Reception	90%	100%

<u>Deferred Compensation Plan (DCP)</u>

All 58 of 58 employers eligible to offer the new 457(b) Deferred Compensation Plan have adopted the Plan. Thus far, 2,876 members have enrolled in the plan. 36% of SURS employees have enrolled.

DCP Automatic Enrollment

The project to implement DCP Automatic Enrollment officially kicked off in early December for a July 1, 2023 effective date. Employers were previously notified that automatic enrollment legislation passed and would become effective next summer. Recently, employers were provided more detailed information. Education efforts will continue into spring and early summer as the project progresses.

Highlights of DCP Auto Enroll:

- Only newly certified members on or after 7/1/23 will be automatically enrolled. Members already certified into SURS or members previously certified into SURS that are re-employed are not auto enrolled but may voluntarily enroll.
- The employer's role in the SURS DCP enrollment process will not change. Employers will likely experience increase in administrative work due to higher volume of enrollments and deferral changes.
- Member has 30 calendar days to opt-out of SURS DCP. If the member does not and is enrolled, they have 90 calendar days to withdraw from the SURS DCP and receive a refund of their deferred contributions.
- Default member contributions are 3% of compensation on a pre-tax basis. The member can increase, decrease, or discontinue the amount of deferral or change to a Roth account (instead of a pre-tax account) at any time. The default investment option is the SURS Lifetime Income Strategy (LIS).



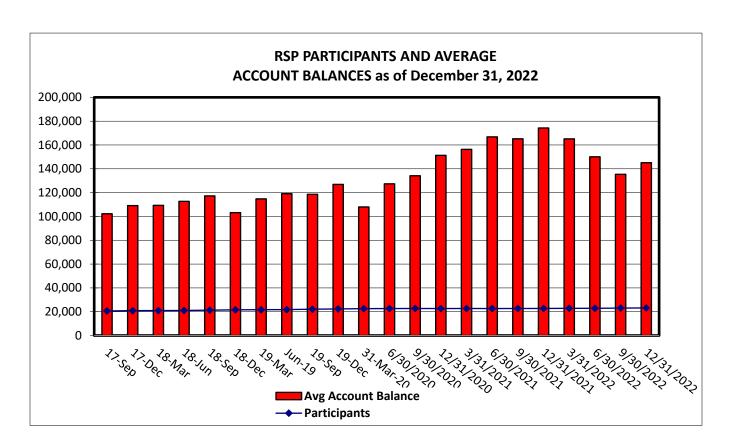
To: SURS Board of Trustees From: Keith Johnson, RSP Manager

Date: February 3, 2023

Re: Retirement Savings Plan (RSP) Update, Quarter Ending December 31, 2022

Overview

As of December 31, 2022, the average RSP participant's account balance was \$145,107 based on 23,167 participants, 14,102 active and 9,065 terminated, with participants' investments totaling \$3,361,706,234. 89.9% of participants' assets were invested with Voya and 10.1% with TIAA-CREF.

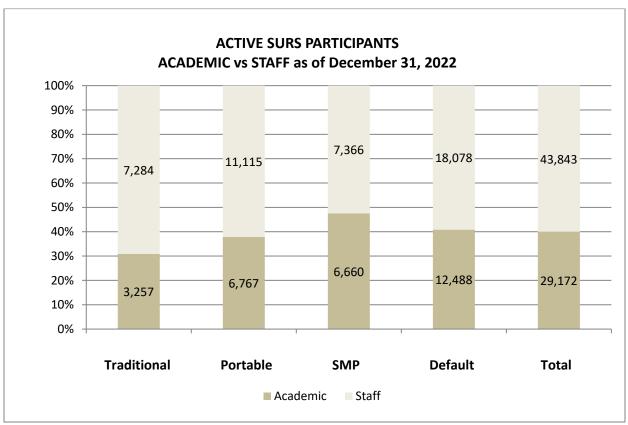


Fiscal Year 2022 Distributions

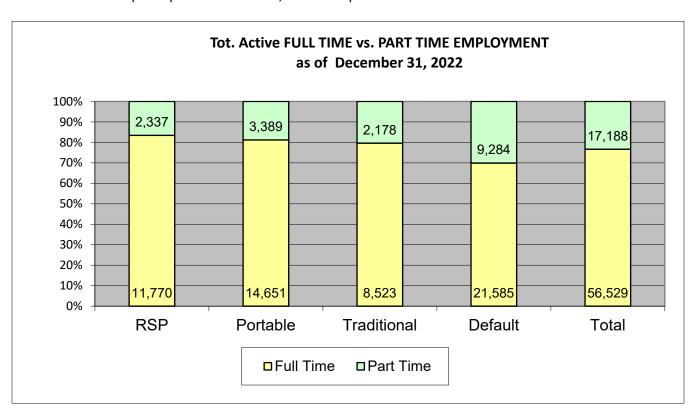
For the fiscal year, 39 RSP members have retired and annuitized their account balance through Principal. The average age at annuitization is 65. The average monthly annuity is \$1,408.37. 31 members annuitized their account balances through TIAA. The average age at annuitization was 64.9. The average monthly benefit was \$1,120.25. 52 members elected to utilize the income option under the Lifetime Income Strategy. Their average age was 64.47 The average monthly benefit was \$628.18. For the fiscal year, 198 RSP retirement eligible participants chose to forego an annuity in favor of a lump-sum distribution. 325 non-retirement eligible, terminated members have taken lump-sum distributions.

Membership Composition

40% of the RSP active participants are Academic and 60% are Staff.



76.7% of active RSP participants are full-time, 23.3% are part-time.

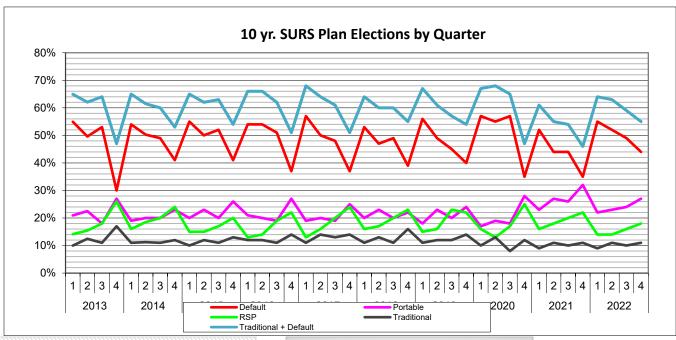


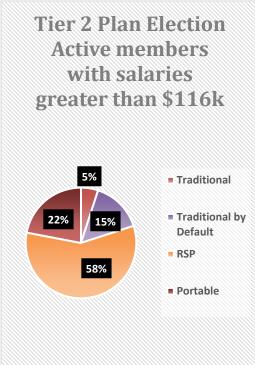
Education

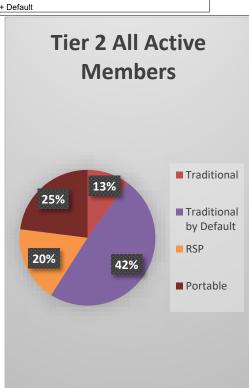
For the fiscal year, SURS has provided individual counseling to 343 RSP members.

Plan Election

Since January 1, 2011, 16,274 (18.56%) of the 87,699 Tier 2 new hires chose the RSP, 9.87% chose Traditional, 22.76% Portable and 48.81% defaulted to Traditional. 19.14% of all active SURS participants are in the Retirement Savings Plan, 24.47% Portable, 14.51% Traditional, 41.88% Traditional by default.







Retirement Savings Plan Distributions

Distributions paid in quarter ending December 31, 2022

Non-Retirement eligible:						
Total Non-Retirement eligible		277	\$	<u>8,740,653</u>		
	Fixed period	102	\$	88,745		
	Lump sum	50	\$	1,017,189		
	Rollovers	120	\$	6,655,625		
	QILDRO	5	\$	979,094		
	Systematic Withdrawals	0	\$	0		
Retiren	nent eligible:					
Total R	Retirement eligible	392	\$	<u>17,661,553</u>		
	Annuities	22	\$	7,281,954		
	Fixed period	67	\$	156,728		
	Guaranteed Payment	193	\$	258,173		
	Lump sum	27	\$	222,020		
	Rollovers	83	\$	9,235,663		
	QILDRO					
	Required Minimum Distribution	20	\$	113,860		
	Systematic Withdrawals	29	\$	46,564		
	Add'l/Ad hoc Withdrawals	8	\$	346,571		
Death benefits:						
Total D	eath benefits	13	\$	<u>2,298,466</u>		
	Annuity	0	\$			
	Lump sum	7	\$	929,071		
	Rollovers	6	\$	1,369,395		
Total:		682	\$	<u>28,700,672</u>		